# Office of Student Financial Assistance FY 2005 Annual Report

January 2006

#### MARYLAND HIGHER EDUCATION COMMISSION

Kevin M. O'Keefe, Chairman

Donald J. Slowinski, Sr., Vice Chairman

Joann A. Boughman

**Anne Osborn Emery** 

**Ilona Modly Hogan** 

Emmett Paige, Jr.

Sherman L. Ragland, II

Nelson J. Sabatini

Paul L. Saval

Mario F. VillaSanta

**Colleen Welch** 

Calvin W. Burnett Secretary of Higher Education

Robert L. Ehrlich, Jr. Governor Michael S. Steele Lt. Governor

### Office of Student Financial Assistance

### Annual Report

### Table of Contents

| Introduction  | 1  |
|---|----|
| Summary of State Financial Assistance Programs and Awards for FY 2005                                 | 2  |
| Summary of College Awareness and Outreach Activities  | 5  |
| Funding Initiatives   | 10 |
| Significant Activities  |    |
| Maryland Financial Assistance Program Funding and Recipient Distribution by Postsecondary Institution | 15 |
| Appendix I  |    |
| Need-Based Programs   |    |
| Legislative Programs  |    |
| Merit-Based Programs  |    |
| Career and Occupational Programs  |    |
| Unique Population Programs  |    |

#### **Introduction**

The Office of Student Financial Assistance (OSFA) is an office within the Maryland Higher Education Commission (MHEC) responsible for the administration of 28 State financial assistance programs. These programs are designed to improve access to higher education for needy students; encourage students to major in areas of great economic need to the State, such as teaching and nursing; and encourage Maryland's brightest students to attend college in the State. Maryland students use the assistance from these programs at community colleges, independent colleges and universities, private career schools, and the State's public four-year campuses. Programs are classified in one of five categories:

- Need-based Aid Programs
- Legislative Programs
- Merit-based Programs
- Career and Occupational Programs
- Unique Population Programs

Many of our State grants and scholarships combine aspects of several of these categories in that they may require a specific grade point average, require a service obligation and have income limitations. However, programs are classified by the predominant awarding criteria and program goal. With few exceptions Maryland residency is required for all State financial assistance and students are required to attend a college in Maryland. The majority of State financial assistance programs are aimed at full-time undergraduate students, with only a small percentage of the funds going to part-time and graduate students. Descriptions of each financial assistance program by category can be found in Appendix I.

In addition to administering State financial assistance programs, OSFA has been charged with expanding its outreach activities to increase college awareness and access with particular emphasis on the State's lowest income population. OSFA, in collaboration with other organizations in the State, coordinates and conducts college awareness and outreach activities to ensure that students and parents are well informed of State financial assistance opportunities and that students have college preparation information. This is critical to ensuring that every Maryland citizen has access to higher education and can contribute to the further development of Maryland's economic health and vitality.

#### Summary of State Financial Assistance Programs and Awards for FY 2005

In fiscal year 2005, 47,754 financial aid awards were made totaling \$82.7 million. The average award was \$1,731. A breakdown of program expenditures, number of awards issued, and average award for each program can be found in Table 1 below. Program expenditures are sub-totaled by category.

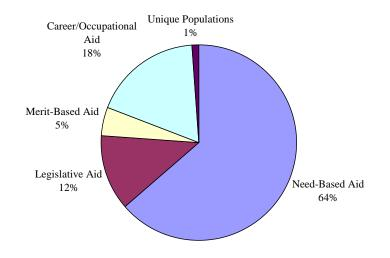
 Table 1. State Financial Aid Expenditures

Number of Awards and Average Award: FY 2005

| Program  |          | Dollars       | Number<br>of Awards |          | verage<br>Award |
|--|----------|---------------|---------------------|----------|-----------------|
| Need Deced Add   |          |               |                     |          |                 |
| Need-Based Aid<br>Guaranteed Access Grant                    | \$       | 8,255,320     | 1,045               | ¢        | 7 000           |
| Educational Assistance Grant                                 | Э        | , ,           | 21,511              | ф        | 7,900           |
|  |          | 40,250,800    | ,                   |          | 1,871           |
| Campus-Based Educational Assistance Grant<br>Part-Time Grant |          | 1,940,222     | 1,685               |          | 1,151<br>455    |
|  |          | 2,022,284     | 4,440               |          |                 |
| Graduate and Professional                                    | ሰ        | 189,854       | 190                 | ሐ        | 999             |
| Sub-Total  | \$       | 52,658,480    | 28,871              | \$       | 1,824           |
| Legislative Aid  |          |               |                     |          |                 |
| Senatorial   | \$       | 6,319,168     | 7,135               | \$       | 886             |
| Delegate   |          | 3,945,225     | 4,791               |          | 823             |
| Sub-Total  | \$       | 10,264,393    | 11,926              | \$       | 861             |
|  |          |               |                     |          |                 |
| Merit-Based Aid  | ¢        | 2 0 1 0 5 5 0 | 1 201               | ٠        |                 |
| Distinguished Scholar  | \$       | 3,819,750     | 1,301               | \$       | 2,936           |
| Distinguished Scholar - Teacher                              | <b>.</b> | 97,500        | 33                  | <b>.</b> | 2,955           |
| Sub-Total  | \$       | 3,917,250     | 1,334               | \$       | 2,936           |
| Career/Occupational Aid                                      |          |               |                     |          |                 |
| Child Care Provider  | \$       | 90,500        | 78                  | \$       | 1,160           |
| Christa McAuliffe Teacher                                    |          | 506,744       | 59                  |          | 8,589           |
| Developmental Disabilities and Mental Health                 |          | 854,609       | 460                 |          | 1,858           |
| HOPE Scholarship   |          | 1,566,500     | 539                 |          | 2,906           |
| HOPE Scholarship - Science and Technology                    |          | 1,611,000     | 558                 |          | 2,887           |
| HOPE Scholarship - Teacher                                   |          | 6,403,250     | 1,398               |          | 4,580           |
| HOPE Community College Transfer                              |          | 1,500         | 1                   |          | 1,500           |
| Loan Assistance Repayment Program                            |          | 1,132,375     | 540                 |          | 2,097           |
| Loan Assistance Repayment Program - Dent Care                |          | 329,990       | 10                  |          | 32,999          |
| Loan Assistance Repayment Program - PCS                      |          | 440,000       | 17                  |          | 25,882          |
| Nursing Scholarship  |          | 1,702,411     | 714                 |          | 2,384           |
| Physical and Occupational Therapy                            |          | 42,000        | 21                  |          | 2,000           |
| Reimbursement of Firemen                                     |          | 274,273       | 137                 |          | 2,002           |
| Sub-Total  | \$       | 14,955,152    | 4,532               | \$       | 3,300           |
|  |          |               |                     |          |                 |
| Unique Populations Aid<br>Tolbert                            | \$       | 267 000       | 200                 | ¢        | 200             |
|  | \$       | 267,000       | 890<br>93           | Ф        | 300             |
| Conroy Memorial  |          | 413,578       |                     |          | 4,447           |
| Teach for the Health of It                                   | ቆ        | 206,854       | 108                 | ¢        | 1,915<br>813    |
| Sub-Total  | \$       | 887,432       | 1,091               | Þ        | 813             |
| Grand Total  | \$       | 82,682,707    | 47,754              | \$       | 1,731           |

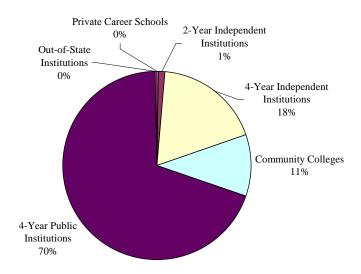
Source: MHEC Financial Aid Database

Exhibits 1 and 2 provide the distribution of program funds by category and higher education segment. Over 60% of the funds expended for State financial assistance in fiscal year 2005 were for need-based aid programs. Over two-thirds of program funding was awarded to students enrolled at a four-year public institution.

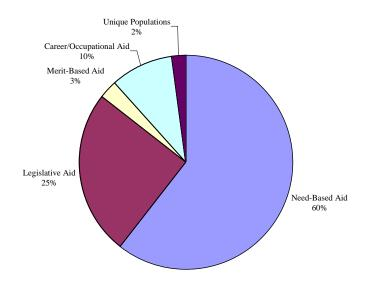


#### Exhibit 1. Distribution of State Financial Aid Funds by Category FY 2005

Exhibit 2. Distribution of State Financial Aid Funding by Higher Education Segment FY 2005

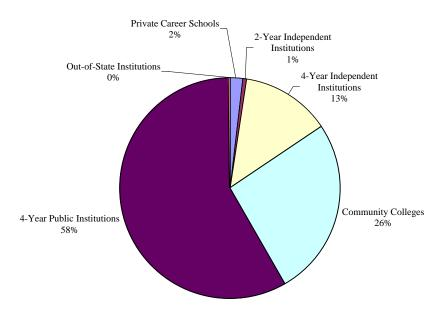


Exhibits 3 and 4 provide the distribution of program recipients by category and higher education segment. Sixty percent of program recipients received a need-based grant. Twenty-five percent received a legislative scholarship and 10% a career and occupational scholarship. Almost 60% of the recipients of State financial assistance attended four-year public institutions.





## Exhibit 4. Distribution of State Financial Aid Program Recipients by Higher Education Segment FY 2005



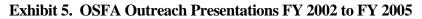
#### Summary of College Awareness and Outreach Activities

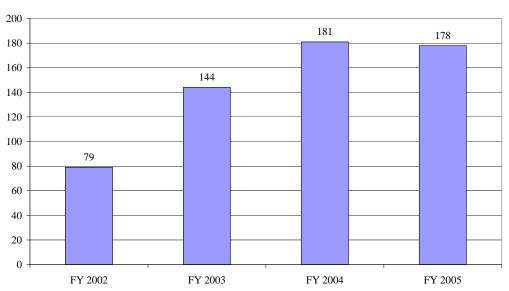
Educating Maryland residents about State financial assistance programs and higher education opportunities is a core component of MHEC's efforts to promote access to postsecondary education. OSFA has made concerted efforts over the last year to enhance college awareness and outreach activities to reach this goal. Several outreach efforts have been employed using a variety of means including workshops and presentations, publications, direct mail and web-based initiatives. These efforts are in collaboration with high schools, community groups, colleges and universities, faith-based organizations, and the media.

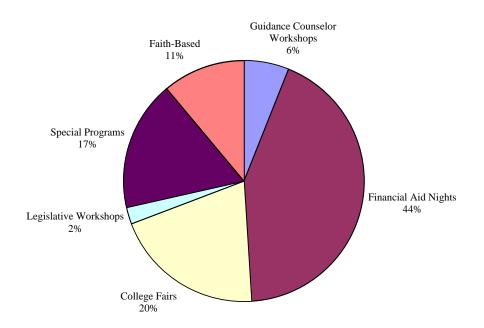
#### Workshops and Presentations

OSFA participates in numerous college night programs and financial aid workshops. As funds continued to be limited in FY 2005 for outreach activities, OSFA partnered with the community colleges and public and independent four-year institutions to provide financial aid nights at high schools throughout Maryland. OSFA provided the financial aid directors at the colleges with a copy of its financial aid presentation and they incorporated this presentation into the one that they would normally present at similar events. This collaboration continues to be quite successful and has enabled OSFA to honor speaking engagements which it may not have been able to staff. In addition, the more comprehensive presentation that a financial aid officer can provide offers the audience a more complete picture of the financial aid process. The number of outreach presentations has remained consistent over the last two years. (Exhibit 5)

Financial aid workshops and presentations are held in many different venues such as guidance counselor workshops, financial aid nights at high schools, college fairs, college open house programs, and legislative workshops. Almost half of the workshops and presentations were financial aid nights held at high schools across the State (Exhibit 6). The number of special programs and faith-based presentations has increased significantly to 17% and 11% respectively. This is due to a greater emphasis being placed on organizations assisting students in economically disadvantaged areas. Additionally, OSFA is now providing training for organizations such as College Bound, private career schools, as well as foster care parents, social workers, and case workers.







#### Exhibit 6. OSFA Outreach Activities By Category

#### **Publications**

OSFA has continued to review its outreach efforts to determine if they are effective and if they are reaching the right populations. During the past year, OSFA has worked with MHEC's Office of Grants to streamline publications. We continue to expand our efforts on the production and distribution of materials to assist middle school students, as well as target low-income students. Both a student piece and a parent piece have been developed and distributed to middle schools, high schools and early intervention sites. During FY 2005, OSFA and the Grants Office began working on an academic calendar for GEAR UP students. This calendar covers the months during the students' senior year in high school with month-by-month information about what students need to do to prepare for college, SAT and ACT test information, when to write their college essays, as well as financial aid information. The calendar was so well received by the GEAR UP students, parents and counselors that OSFA and the Grants Office are now in the process of developing a 16-month calendar to be distributed to all Maryland high school juniors. We expect to distribute the 16-month calendar in March 2006. Working with the Department of Human Resources, OSFA has developed

two new one-page publications designed for foster care students and the Guaranteed Access Grant (GA) population. OSFA and the Grants Office will continue to work together to produce more age appropriate college awareness materials.

A population of students identified during FY 2004 as not being effectively reached is Maryland's growing Hispanic population. In addition to producing the *Student Guide to Higher Education in Maryland* in Spanish, OSFA has also produced the one-page publications mentioned above in Spanish.

Publications being produced for distribution to middle and high schools, colleges and universities, and students are listed below with a brief description.

<u>Student Guide to Higher Education and Financial Aid In Maryland</u> in English and Spanish provides students with information about more than 50 colleges and universities in Maryland, scholarships and grants to help students pay for college, programs that offer tuition assistance or scholarships, and private career schools. This publication is distributed to high school guidance counselors annually for distribution to all high school seniors. The guide is also distributed to high school early intervention programs, public libraries, colleges and universities, private career schools, and out-of-state high schools that have a significant enrollment of Maryland residents.

<u>College 411</u> a quick guide to State financial aid programs. The brochure will be used at college fairs throughout the State and during financial aid workshops.

<u>An Academic Year: Preparing for College</u> developed for high school seniors as a month by month guide of activities for college preparation and a guide for choosing the best school for their future goals.

<u>What's Next After High School</u> is designed to provide 8<sup>th</sup> and 9<sup>th</sup> grade students with information on preparing for college, from taking the right classes to participating in certain activities in 9<sup>th</sup> through 12<sup>th</sup> grade. This will be distributed every other year to reach two grades at a time. It was distributed in fall 2004 to 8<sup>th</sup> and 9<sup>th</sup> graders and will be distributed again in fall 2006 depending upon availability of funding.

<u>Preparing Your Child For College</u>, this companion piece to What's Next After High School, is designed to inform parents of the importance of assisting children in furthering their education, graduation requirements, and how to pay for college.

<u>How Far Do You Want To Go?</u> is designed to inform 6<sup>th</sup> and 7<sup>th</sup> graders how stay on track to succeed in high school and enter college. In addition, it opens their eyes to the benefits of going to college and helps them understand that college is possible. This will be distributed every other year to reach two grades at a time. It was distributed in winter 2005 to 6<sup>th</sup> and 7<sup>th</sup> graders and will be distributed again in fall 2007 depending upon availability of funding.

<u>Guaranteed Access Grant/Educational Assistance Grant</u> – is a one-page brochure that gives very quick information on the State's two largest need-based financial aid programs. One side provides information on the Guaranteed Access Grant – which is for the State's neediest

students. The other side has information on the Educational Assistance Grant – the largest need-based aid program.

*Foster Care Tuition Waiver* is a one-page brochure that is designed for outreach to children who have resided in a foster care home in Maryland. This piece was created to provide information to social workers about the existence of this waiver.

<u>Senatorial and Delegate Scholarships</u> – On the reverse side of the Foster Care piece is information on the Senatorial and Delegate Scholarships.

<u>Senior Year Calendar</u> - The calendar was produced for Maryland GEAR UP students. MHEC is in the process of redesigning the calendar to make it a sixteen-month calendar beginning in April of a student's junior year and going through the senior year. MHEC is seeking outside grant funding to produce the calendar for academic year 2006-2007.

<u>GEAR UP Parent Piece</u> – This piece was also developed for GEAR UP students. It is a college information piece for parents. It is designed with multiple pull-out sections with information on choosing a college, applying to colleges, studying there, living there, paying for college, etc.

#### Direct Mail

To better coordinate the college awareness and outreach efforts employed by MHEC, College Preparation/State Financial Assistance Outreach Kits were developed and distributed to all public and private high school guidance counselors, early intervention sites, legislators and other interested organizations in December 2002. Based on outreach kit evaluation forms returned by the counselors, the kit was very well received. Updates of materials are being produced and provided annually.

As in past years, the *Student Guide to Higher Education and Financial Aid in Maryland*, program applications, and program overview brochures were distributed to all colleges and universities, public and private high schools, public special schools, early intervention sites, legislators, and requesting organizations. In addition, thousands of application packets were mailed to individuals requesting information. Enclosed in the application packets are the materials listed above, a program contact sheet with phone numbers and email addresses for each program administrator, and a sheet listing all programs with applications on MHEC's website.

#### Web-based Initiatives

A number of web-based initiatives have been implemented. Two years ago MHEC's website was redesigned to make it more user friendly for students, parents, and counselors to find information about financial assistance. In the "For Students and Parents" section, you will find:

- applications in PDF format, conditions of award statements for renewal awards, information and descriptions of all State financial assistance programs available to Maryland residents;
- an "<u>On-Line Scholarship Search</u>" that will enable a student to determine which State financial assistance program he/she may be eligible for by answering a series

of questions on enrollment status, major, and willingness to fulfill a service obligation among others;

- links to other financial aid sites and colleges and universities in the state; and,
- "<u>Student Inquiry</u>" that allows students to check the status of applications and awards on-line from initial application through verification; students can also print a copy of their award letter. Coming soon will be the ability for students to accept their awards online.

By clicking on "Student Financial Assistance", in addition to the information above, students will have access to:

- "<u>Paying for College</u>" information; and
- "<u>College Aid Calculator</u>", which is used to estimate the Expected Family Contribution (EFC) for both public and private colleges, print an EFC report; and compute education loan payments for Stafford, PLUS, Perkins, and other loan programs. It will also calculate an estimated Educational Assistance Grant for Maryland residents who plan to attend a Maryland institution.

In the "For Counselors" section of the website, we have placed materials specifically for guidance counselors and financial aid officers. Guidance counselors can click on "Advisor Tools" to gain access to a frequently asked questions sheet on State financial aid programs, program applications, request a financial aid presentation at their school, or find a calculation sheet to assist with calculating Grade Point Averages (GPA) for the Distinguished Scholar Program. Financial aid officers can access the Financial Aid Officer's Manual to assist with processing awards, program applications, and find the status of a student's award. They can also access the Student Outreach Kit, which contains our most recent publications and materials. We have recently added links to the "Advisor Tools" section for Legislators. In this new section, legislators can now access program operational manuals, audit reports, and a participation agreement and instructions to receive data from OSFA on a CD-Rom.

The changes to the website have been very well received and we have seen an increase in the number of applications that have been printed from our website and submitted. In FY 2003, OSFA received 42% of its applications from individuals printing them from the website. In FY 2005, 84% of the applications submitted were printed from the website.

#### **Funding Initiatives**

Funding for need-based aid programs, specifically the Educational Excellence Awards (EEA) program and the Part-Time Grant, increased significantly in FY 2005. The overall increase of \$11.2 million enabled OSFA to award an additional 2,897 students in these programs. A portion of the funding increase for need-based aid, \$4.1 million, was diverted from the HOPE Scholarship programs. It is anticipated that this movement of funds from HOPE to need-based aid will continue over the next two years until the HOPE programs are fully phased out.

The increase in funding greatly assisted OSFA in meeting its awarding priorities. The EEA program is the State's largest need-based program and has three components: the Educational Assistance Grant (EAG), Campus-based EAG, and the Guaranteed Access Grant (GAG). The EAG is targeted to low-to moderate-income families and is based on financial need. The maximum amount of the EAG is \$2,700. The Campus-based EAG is decentralized and provides assistance to needy students who decide late in the financial aid process to attend school. Students must be Pell eligible and the maximum award is \$2,700. The GAG is for very low-income students and covers 100% of the student need up to a maximum of \$12,800 for academic year 2004-2005. With the increase in funding, OSFA was able to meet three of the four awarding priorities established by the Commission for FY 2005:

- 1) increase award amounts to accommodate tuition and fee increases;
- 2) continue the campus-based EAG program; and
- 3) at a minimum, award the same number of students in the EEA program as in the prior year.

Funds were only sufficient to partially meet the fourth priority established by the Commission, which was to raise the standard allowance for students living off campus and students living with parents. When determining an institution's cost of attendance to be used in the EAG awarding formula, standard allowances of differing amounts are applied for students living on campus, students living with parents, and students living off campus to help offset personal expenses associated with attending college. To assist those students who are most likely to incur greater personal expenses, MHEC made a commitment to increase the standard allowances for students living with parents and students living off campus. Due to funding constraints, these adjustments or increases were implemented incrementally. In FY 2005, the standard allowance for students living off campus increased from \$4,000 to \$4,500. In FY 2006, OSFA was able to increase the standard allowance for students living off campus to \$5,100 and for students living with parents from \$2,500 to \$3,200.

An additional \$1 million was also provided to the Janet L. Hoffman Loan Assistance Repayment Program (LARP) to assist nurses, nurse faculty and teachers working in Title I Schools and those designated for improvement with paying off their school loans. The number of awards in this program increased to 532 in FY 2005 from 139 in FY 2004.

It is anticipated that this trend will continue, as funding was again increased in FY 2006 by \$15.4 million for need-based aid (EEA, Part-Time Grant, Graduate and Professional Scholarship Program) and LARP.

In FY 2006, increased need-based aid funding enabled OSFA to accomplish the following when making EEA awards: 1) Award almost 37,000 renewal and new GAG and EAG awards for academic year 2005-2006, up from approximately 33,700 in the prior year; 2) Increase the number of new EAGs by almost 4,000 awards; 3) Increase the standard allowances used when calculating EAG and GAG awards for both students living with parents (\$2,500 to \$3,200) and for students living off-campus (\$4,500 to \$5,100); 4) Increase the Estimated Family Contribution reached in the EAG program for academic year 2005-2006 to 15,911 from 6,182 in academic year 2004-2005; 5) Decrease the EAG waiting list at the time of initial awarding for academic year 2005-2006 to 1,502 from 7,246 in academic year 2004-2005; and 6) Implement the Community College Access Initiative, which increased the percent of need used to calculate an award for a community college student receiving an EAG from 35% to 45%; all other awards were based on 35%.

#### **Significant Activities**

OSFA continued to work over the last year to implement new initiatives, reduce program complexity, streamline programs, and create efficiencies. OSFA has implemented or continued the following:

- Decentralized Campus-based EAG program: OSFA successfully secured \$2 million in base funding to continue the Campus-based EAG program in FY 2005. An additional \$1 million has been provided for this program in FY 2006, bringing the total allocation to \$3 million. This program assists needy students who due to extenuating circumstances may have missed application deadlines. These students could be first-generation college students, students from low-income families, or students lacking family support structures. Once a student receives a Campus-based award, it is intended that with appropriate counseling from the institution's financial aid office, the student will become aware of financial aid deadlines and file the Free Application for Federal Student Aid (FAFSA) by the March 1 deadline. If this is done, the student's award will be renewed in the next academic year as an Educational Assistance Grant. In FY 2005, 1,685 students received a Campus-based award; 456 of the students received a traditional EAG in FY 2006.
- Estimation of EAG Awards: OSFA established a process to greatly improve communication between OSFA and the financial aid offices and provide consistent information to all institutions for the estimation of awards. Each year in the beginning of January OSFA will provide the following information to all public and independent higher education institutions' financial aid offices to assist with the awarding of EAGs:
  - EFC cut-off information of initial awards for the three prior years; and
  - Funding level for the program for the prior three years.

Each year, in the third to fourth week of January, once the Governor introduces the budget, OSFA will provide the following information to all public and independent higher education institutions' financial aid offices to assist with the awarding of EAGs:

- Information on the awarding formula used to calculate EAG awards;
- Student eligibility information; and,
- A conservative estimate of the Estimated Family Contribution (EFC) to be reached when awarding EAG for the upcoming academic year.
- Joint Venture with Sallie Mae (SLMA): Partnered with SLMA for a new program designed to attract and retain teachers and nurses in Maryland. Sallie Mae's Teach for Maryland<sup>SM</sup> and Care for Maryland<sup>SM</sup> loan assistance programs will offer aspiring Maryland teachers and nurses up to 10 percent of their loans back after starting their careers in the State. Sallie Mae's Teach for Maryland and Care for Maryland student loans are low-cost Stafford loans backed by the federal government. Through a partnership with the State, nursing or teaching students at any Maryland college or university who commit to work as teachers or nurses in the State are eligible for the program. Students who participate in this new loan program will

be eligible to receive up to 10 percent of the total amount of their student loans back (based on the original principal amount of their loans) after making 36 months of regular on-time payments and teaching or working as a nurse in Maryland for three years.

- **On-line billing rosters (Phase I):** The first phase of on-line billing rosters, which was implemented at the end of FY 2004, has been very successful by enabling institutions to download award rosters and billing rosters from a secure website for processing. An "Institutional Submission Tool", an Access database, has been developed to assist schools with the processing of billing rosters. Schools may either use this Access database or develop their own software program to process and verify student eligibility for State financial aid awards. Once awards are verified, institutions upload the billing roster files back to MHEC's secure website for internal processing. This has greatly improved what was a manual, paper intensive process.
- **On-line billing rosters (Phase II):** The next phase of this project is the automation of OSFA's processing of awards. Programming has been done on this phase and we are now in the testing phase. We hope to move forward with final implementation in spring 2006. This should greatly diminish the amount of time it takes institutions and OSFA to process and verify State financial aid awards and improve the timeliness of payments to institutions.
- Janet L. Hoffman Loan Assistance Repayment Program: To address the nurse faculty shortage, guideline changes were made to expand program eligibility requirements to include individuals working as nurse faculty members.
- Implementation of the William Donald Schaefer Scholarship Program: This new program provides opportunities for young people to attend institutions of higher education so that they may prepare for and pursue careers in public service. Students who perform well academically and agree to use their training in public service qualify for scholarship assistance. An Advisory Council was appointed and meetings were held to discuss guidelines for the program. However, funding was not provided in FY 2005. Funding of \$60,000 was provided in FY 2006 and ten students were awarded the scholarship.
- **Teach for the Health Of It Initiative:** This initiative is being implemented in collaboration with the Department of Labor, Licensing and Regulation (DLLR). DLLR received a federal grant to increase nursing faculty working in nursing programs across the State. This is being done by providing scholarships to individuals currently working as nurses to assist them in going back to school to take appropriate courses to be nurse faculty members and by providing scholarships to individuals as an incentive to get their degree in nursing. OSFA is administering both scholarship programs. To date, 199 students have been awarded scholarship funds.

#### Additional Fiscal Year 2006 activities underway:

• **Further program automation:** OSFA has automated awarding for the Developmental Disabilities Scholarship for the 2005-2006 academic year.

- **On-Line award acceptance:** OSFA began working on this initiative in FY 2005. When implemented it will enable a student to accept financial aid awards on-line and not require the mailing of the acceptance letter to the office. For those programs that require promissory notes, an individual will be able to print the promissory note from the website, complete it, and submit it to OSFA. OSFA has recently entered the testing phase of this initiative and hopes to begin using on-line award acceptance during the upcoming academic year.
- State Nursing Scholarship and Living Expenses Grant: Recent legislative and guideline changes were made to enable a recipient to fulfill their service obligation on a part-time basis and as a nurse faculty member. In addition, guideline changes were made that established a process by which an applicant may receive an award to attend an out-of-state institution if the applicant was accepted and deferred at an eligible Maryland institution due to lack of capacity.
- Implementation of the Distinguished Scholar Community College Transfer Scholarship: During the 2005 General Assembly, legislation passed that requires OSFA to implement a Distinguished Scholar Community College Transfer Program. The purpose of this program is to identify Maryland students who are attending Maryland community colleges and provide them with an incentive to continue their education at a Maryland 4-year college or university. The program provides \$3,000 per year and awards are based on students having at least a 3.0 cumulative grade point average. The program began in the 2005-2006 academic year and 50 students have been funded for a total of \$150,000.
- Implementation of the GEAR UP Scholarship: The GEAR UP Scholarship Program is to provide funding to full- or part-time students who have participated in an early intervention program funded under the Maryland "Gaining Early Awareness and Readiness for Undergraduate Programs" (GEAR UP) state grant between the 1999-2000 academic year and the 2005-2006 academic year. The purpose of the GEAR UP Program is to prepare and motivate low-income middle-to-high school students to participate and succeed in postsecondary education and to assist them in paying the expenses associated with college. The overall goal is to increase the percentage of students, especially African-American students, enrolling in accredited two- or four-year colleges or universities following high school graduation. There are approximately 4,000 students who will graduate in May 2006 who may be eligible to apply for the scholarship. Awards will be made during the 2006-2007 academic year.
- **Optometry Tuition Reduction Program**: OSFA administers this program, which provides tuition assistance to Maryland residents attending the Pennsylvania College of Optometry, through an interstate compact between the State of Maryland and the College. Five students in each class may receive up to \$8,275 each year. Students may renew awards up to three years and are required to work in Maryland one year for each year of assistance received.
- **On-line applications:** OSFA has begun planning for on-line applications, which will enable a student to fill out a financial aid program application and submit it on-line.
- **Further program automation:** OSFA is working to further automate smaller financial aid programs that are currently using manual processes to issue awards.

#### Maryland Financial Assistance Program Funding and Recipient Distribution by Postsecondary Institution

This section of the Annual Report provides data on the distribution of funding and recipients by program for each postsecondary institution in Maryland. Sub-totals are provided by higher education segment and program category. Tables are compiled in the following order:

Table II. Summary of Financial Aid Funds and Recipients by Higher Education Segment and Program Category: FY 2005

Table IIIa. State Financial Aid Funds FY 2005: Private Career Schools

Table IIIb. State Financial Aid Recipients FY 2005: Private Career Schools

Table IVa. State Financial Aid Funds FY 2005: 2-Year and 4-Year Independent Institutions

Table IVb. State Financial Aid Recipients FY 2005: 2-Year and 4-Year Independent Institutions

Table Va. State Financial Aid Funds FY 2005: Community Colleges and 4-Year Public Institutions

Table Vb. State Financial Aid Recipients FY 2005: Community Colleges and 4-Year Public Institutions

Table II. Summary of State Financial Aid Funds and Recipients by Higher Education Segment and Program Category: FY 2005

|                                 | Need-         | Need-Based         | Legisl               | ative      | Merit        | Merit-Based        | Unique P   | <b>Unique Populations</b> | Career/Occupational |           | <b>Total for Higher Education</b> | her Education |
|---------------------------------|---------------|--------------------|----------------------|------------|--------------|--------------------|------------|---------------------------|---------------------|-----------|-----------------------------------|---------------|
|                                 | Dollars       | Dollars Recipients | Dollars              | Recipients | Dollars      | Dollars Recipients | Dollars    | Dollars Recipients        | Dollars Recipients  | ecipients | Dollars                           | Recipients    |
| Private Career Schools          | \$            | 0                  | \$ 54,400            | 81         | \$           | 0                  | \$ 267,000 | 890                       | •                   | 0         | \$ 321,400                        | 971           |
| 2-Year Independent Institutions | 696,295       | 307                | 29,275               | 34         | 3,000        | 1                  | ı          | 0                         | 3,000               | 1         | 731,570                           | 343           |
| 4-Year Independent Institutions | 9,641,767     | 3,273              | 1,522,065            |            | 779,250      | 263                | 178,855    | 91                        | 2,678,174           | 761       | 14,800,111                        | 6,134         |
| Community Colleges              | 5,974,834     | 9,479              | 1,579,926            | 2,228      | 52,500       | 20                 | 54,326     | 29                        | 891,173             | 623       | 8,552,759                         | 12,379        |
| 4-Year Public Institutions      | 36,340,305    | 15,954             | 6,846,821            | 7,766      | 3,082,500    | 1,051              | 364,999    | 73                        | 9,480,440           | 2,606     | 56,115,065                        | 27,450        |
| Out-of-State Institutions       | 5,279         | 5                  | 231,906              | 71         | ı            | 0                  | 22,252     | 8                         |                     | 0         | 259,437                           | 84            |
| Postsecondary Education Total   | \$ 52,658,480 |                    | 29,018 \$ 10,264,393 | 11,926     | \$ 3,917,250 | 1,335              | \$ 887,432 | 1,091                     | \$ 13,052,787       | 3,991     | 3,991 \$ 80,780,342               | 47,361        |

Note: Does not include Loan Assistance Repayment Program

Overall higher education segment totals do not match total expenditures and awards in Table 1 due to mid-year student transfers.

|  |            | Legislative  |           | Unique Po  | <b>Unique Populations</b> |     | Total        |
|--|------------|--------------|-----------|------------|---------------------------|-----|--------------|
| Institution  | Senatorial | Delegate     | Total     | Tolbert    | Total                     | All | All Programs |
| Aaron's Academy of Beauty                          | ۰<br>۲     | <del>у</del> | ،<br>ج    | \$ 3,900   | \$ 3,900                  | Ś   | 3,900        |
| Accutech Business Institute                        | I          | I            | ı         | 13,200     | 13,200                    |     | 13,200       |
| Aesthetics Institute of Cosmetology                | 1          | I            | I         | 3,600      | 3,600                     |     | 3,600        |
| All State Career School                            | 1,000      | I            | 1,000     | 32,100     | 32,100                    |     | 33,100       |
| American Beauty Academy                            | ı          | I            | ı         | 5,700      | 5,700                     |     | 5,700        |
| Award Beauty School                                | 1,000      | 300          | 1,300     | 3,000      | 3,000                     |     | 4,300        |
| Baltimore School of Hair Design                    | 1          | I            | I         | 18,900     | 18,900                    |     | 18,900       |
| Baltimore School of Massage                        | 1,000      | 500          | 1,500     | 15,300     | 15,300                    |     | 16,800       |
| Blades School of Hair Design                       | 8,000      | I            | 8,000     | 3,300      | 3,300                     |     | 11,300       |
| Bladensburg Barber School                          | 1,000      | 400          | 1,400     | ı          | I                         |     | 1,400        |
| Broadcasting Institute of MD                       | 2,000      | 3,050        | 5,050     | 3,000      | 3,000                     |     | 8,050        |
| DEL-MAR-VA Beauty Academy                          | 1,000      | I            | 1,000     | 9,300      | 9,300                     |     | 10,300       |
| Fame School of Nail Design                         | '          | I            | ı         | 1,200      | 1,200                     |     | 1,200        |
| Hair AcademiesNew Carrollton                       | 2,250      | 500          | 2,750     | 12,300     | 12,300                    |     | 15,050       |
| International Beauty School, Bel Air MD            | I          | I            |           | 3,300      | 3,300                     |     | 3,300        |
| International Beauty School of Cumberland MD       | 1,000      | I            | 1,000     | 3,600      | 3,600                     |     | 4,600        |
| Johns Hopkins University - Radiology               | '          | 200          | '         | 3,000      | I                         |     | 3,200        |
| Lincoln Tech                                       | 5,650      | 3,050        | 8,700     | 12,600     | 12,600                    |     | 21,300       |
| Maryland Beauty Academy of Essex                   | ı          | ı            | I         | 7,200      | 7,200                     |     | 7,200        |
| Maryland Beauty Academy Owings Mills               | I          | ı            | I         | 6,600      | 6,600                     |     | 6,600        |
| The Medix School                                   | 4,600      | 6,100        | 10,700    | 74,400     | 74,400                    |     | 85,100       |
| Montgomery Beauty School                           | I          | I            | '         | 6,000      | 6,000                     |     | 6,000        |
| North American Trade Schools                       | I          | ı            | I         | 13,800     | 13,800                    |     | 13,800       |
| Robert Paul's Academy of Cosmetology Arts/Sciences | I          | ı            | I         | 7,200      | 7,200                     |     | 7,200        |
| The Sanford - Brown Institute                      | 2,000      | 3,200        | 5,200     | 4,500      | 4,500                     |     | 9,700        |
| Tai Sophia Institute                               | 3,200      | 3,400        | 6,600     | I          | I                         |     | 6,600        |
| Private Career School Sub-total                    | \$ 33,700  | \$ 20,700    | \$ 54,400 | \$ 267,000 | \$ 267,000                | ∻   | 321,400      |

Table IIIa. State Financial Aid Funds FY 2005: Private Career Schools

|           | reer ocnools |
|-----------|--------------|
| C         | Ivate Car    |
|           | IA :CUU2     |
|           | lents FY     |
|           | la kecip     |
| <         | nancial A    |
| L         | State FII    |
| T-1-1 TTT | S IIID       |

|  | Legi       | Legislative |       | <b>Unique Populations</b> | pulations | Total        |
|--|------------|-------------|-------|---------------------------|-----------|--------------|
| Institution  | Senatorial | Delegate    | Total | Tolbert                   | Total     | All Programs |
| Aaron's Academy of Beauty                          | 0          | 0           | 0     | 13                        | 13        | 13           |
|  | 0          | 0           | 0     | 44                        | 44        | 44           |
| Aesthetics Institute of Cosmetology                | 0          | 0           | 0     | 12                        | 12        | 12           |
| All State Career School                            | 1          | 0           | 1     | 107                       | 107       | 108          |
| American Beauty Academy                            | 0          | 0           | 0     | 19                        | 19        | 19           |
| Award Beauty School                                | 1          | 1           | 0     | 10                        | 10        | 12           |
| Baltimore School of Hair Design                    | 0          | 0           | 0     | 63                        | 63        | 63           |
| Baltimore School of Massage                        | 1          | 1           | 0     | 51                        | 51        | 53           |
| Blades School of Hair Design                       | 16         | 0           | 16    | 11                        | 11        | 27           |
| Bladensburg Barber School                          | 1          | -           | 0     | 0                         | 0         | 2            |
| Broadcasting Institute of MD                       | 5          | 5           | 10    | 10                        | 10        | 20           |
| DEL-MAR-VA Beauty Academy                          | 1          | 0           | 1     | 31                        | 31        | 32           |
| Fame School of Nail Design                         | 0          | 0           | 0     | 4                         | 4         | 4            |
| Hair AcademiesNew Carrollton                       | ω          | 1           | 4     | 41                        | 41        | 45           |
| International Beauty School, Bel Air MD            | 0          | 0           | 0     | 11                        | 11        | 11           |
| International Beauty School of Cumberland MD       | 1          | 0           | 1     | 12                        | 12        | 13           |
| Johns Hopkins University - Radiology               | 0          | 1           | 1     | 10                        | 10        | 11           |
| Lincoln Tech                                       | L          | 5           | 12    | 42                        | 42        | 54           |
| Maryland Beauty Academy of Essex                   | 0          | 0           | 0     | 24                        | 24        | 24           |
| Maryland Beauty Academy Owings Mills               | 0          | 0           | 0     | 22                        | 22        | 22           |
| The Medix School                                   | L          | 11          | 18    | 248                       | 248       | 266          |
| Montgomery Beauty School                           | 0          | 0           | 0     | 20                        | 20        | 20           |
| North American Trade Schools                       | 0          | 0           | 0     | 46                        | 46        | 46           |
| Robert Paul's Academy of Cosmetology Arts/Sciences | 0          | 0           | 0     | 24                        | 24        | 24           |
| The Sanford - Brown Institute                      | 1          | 2           | б     | 15                        | 15        | 18           |
| Tai Sophia Institute                               | 3          | 5           | 8     | 0                         | 0         | 8            |
| Private Career School Sub-total                    | 48         | 33          | 81    | 890                       | 890       | 971          |
|  |            |             |       |                           |           |              |

|  |             |              |            |           | Need-Based   | Based     |          |              |              |       |            | Legislative | ve        |              |
|--|-------------|--------------|------------|-----------|--------------|-----------|----------|--------------|--------------|-------|------------|-------------|-----------|--------------|
|  |             |              | Campus     | sni       |              | Part-Time |          | Graduate/    |              |       |            |             |           |              |
| Institutions                               | H           | EA           | Based EA   | EA        | GA           | Grant     | Prc      | Professional | Total        | Sena  | Senatorial | Delegate    |           | Total        |
| Baltimore International College            | т<br>Ф      | 344,250      | \$ 17,4    | 17,420 \$ | 44,800       | \$ 1,255  | 5 \$     | ہ<br>ج       | 407,725      | ÷     | 9,800      | \$ 8,850    | \$        | 18,650       |
| Hagerstown Business College                | 1           | 168,950      | 23,5       | 23,980    | 11,600       | 9,204     | 4        |              | 213,734      |       | 2,300      | 4,475       | 2         | 6,775        |
| TESST Technology (Baltimore)               |             | 12,150       | 4          | 4,978     | ı            |           | ı        |              | 17,128       |       | 2,000      | 1,850       | (         | 3,850        |
| TESST Technology (Towson)                  |             | 13,500       | 5          | 2,700     | 6,400        |           | ı        | ı            | 22,600       |       | I          |             | ı         | ı            |
| TESST Technology (Beltsville)              |             | 16,200       | 6,         | 6,108     | 12,800       |           | I        | I            | 35,108       |       | ı          |             | ı         | I            |
| Two-Year Independent Sub-total             | iù<br>∻     | 555,050      | \$ 55,1    | 55,186 \$ | 75,600       | \$ 10,459 | \$ 69    | ÷            | 696,295      | ÷     | 14,100     | \$ 15,175   | ↔<br>\\\\ | 29,275       |
| Baltimore Hebrew University                | ÷           | ı            | ÷          | '<br>S    | ı            | \$ 2,762  | 52<br>\$ | •            | 2,762        | S     | 1          | ÷           | ŝ         | ı            |
| Binah Institute of Advanced Judaic Studies |             | ı            |            | ı         | I            |           | I        | ı            | I            |       | I          |             | ı         | I            |
| Capitol College                            |             | 93,150       | 2,5        | 2,866     | 44,800       | 4,017     | L        | ı            | 144,833      |       | 9,600      | 4,950       | (         | 14,550       |
| College of Notre Dame of Maryland          | 4           | 488,100      | 8,         | 8,144     | 229,800      | 16,651    | 1        |              | 742,695      | 5     | 56,000     | 25,900      | (         | 81,900       |
| Columbia Union College                     | 33          | 355,250      | $10,^{-1}$ | 10,406    | 121,600      | 9,958     | 8        |              | 497,214      | 1     | 12,300     | 10,000      | (         | 22,300       |
| Goucher College                            | <i>с</i> сі | 353,200      | 5,         | 5,732     | 102,400      | 502       | 2        |              | 461,834      | ŝ     | 30,800     | 39,850      | 0         | 70,650       |
| Hood College                               | Ω           | 570,850      | 7,-        | 7,466     | 326,400      | 3,347     | Li       | I            | 908,063      | 7     | 72,300     | 40,540      |           | 112,840      |
| The Johns Hopkins University               | 4           | 438,750      | 5,'        | 5,400     | 51,200       | 5,940     | 0;       | 11,105       | 512,395      | 14    | 143,200    | 71,280      |           | 214,480      |
| Loyola College                             | Э.          | 302,850      | 3.         | 3,544     | 70,200       | 419       | 6        |              | 377,013      | 9     | 67,500     | 42,105      |           | 109,605      |
| Maryland Institute, College of Art         | 6           | 276,750      | 2,5        | 2,866     | 76,800       | 5,523     | 33       | I            | 361,939      | ю     | 38,450     | 35,260      | 0         | 73,710       |
| McDaniel College                           | 6           | 954,450      | 11,(       | 11,024    | 102,400      | 753       | 33       |              | 1,068,627    | 11    | 116,400    | 70,815      |           | 187,215      |
| Mount St. Mary's College                   | Σ.          | 539,250      | 8,         | 8,596     | 211,200      | 2,845     | 5        |              | 761,891      | L     | 74,350     | 72,345      |           | 146,695      |
| Ner Israel Rabbinical College              |             | 94,550       | 1,,        | 1,206     | 21,800       |           | ı        |              | 117,556      |       | 1,000      | 200         | (         | 1,200        |
| Sojourner-Douglass                         | 6           | 990,400      | 51,(       | 51,052    | 6,800        | 17,154    | 4        |              | 1,065,406    | 1     | 19,950     | 14,515      | 10        | 34,465       |
| St. John's College                         | ,           | 41,850       |            | ı         | 38,400       |           | ı        | I            | 80,250       |       | 6,500      | 2,400       | C         | 8,900        |
| Saint Mary's Seminary and University       |             | '            |            | ·         | I            |           | ı        |              | ı            |       | 1,000      |             |           | 1,000        |
| Villa Julie College                        | 1,4(        | 1,400,000    | 23,5       | 23,905    | 547,200      | 8,200     | 0        | I            | 1,979,305    | 19    | 192,650    | 122,670     |           | 315,320      |
| Washington Bible College                   |             | 33,150       | 5          | 2,338     | 6,800        | 3,096     | 90       | I            | 45,384       |       | 4,650      | 1,200       | 0         | 5,850        |
| Washington College                         | 4           | 420,250      | 4          | 4,750     | 89,600       |           | ı        | ı            | 514,600      | 7     | 74,200     | 47,185      |           | 121,385      |
| Four-Year Independent Sub-total            | \$ 7,3      | \$ 7,352,800 | \$ 149,295 |           | \$ 2,047,400 | \$ 81,167 | \$ 1     | 11,105 \$    | \$ 9,641,767 | \$ 92 | 920,850    | \$ 601,215  |           | \$ 1,522,065 |

Table IVa. State Financial Aid Funds FY 2005: 2-Year and 4-Year Independent Institutions

|   |               | N       | <b>Merit-Based</b> | bed    |            |           | Unique | <b>Unique Populations</b> | IS         | Ca | <b>Career Occupational</b> | cupatio    | onal    |
|---|---------------|---------|--------------------|--------|------------|-----------|--------|---------------------------|------------|----|----------------------------|------------|---------|
|   | Distinguished | ished   |                    |        |            |           |        | Teach for                 |            | C  | Christa                    |            |         |
| Institutions                                | Scholar       | ar      | DS Teacher         | acher  | Total      | Conroy    |        | the Health of It          | Total      | Mc | McAuliffe                  | Nursing    | sing    |
| Baltimore International College             | \$            | ı       | ÷                  | I      | •          | \$        | Ş      | ı                         |            | ÷  | ı                          | Ś          |         |
| Hagerstown Business College                 |               | 1       |                    | ı      | '          | •         |        | ı                         | •          |    | ı                          |            | I       |
| TESST Technology (Baltimore)                |               | 3,000   |                    | ı      | 3,000      |           |        | ı                         |            |    | ı                          |            | '       |
| TESST Technology (Towson)                   |               | '       |                    | ı      | '          |           |        | ı                         |            |    | ı                          |            | 1       |
| TESST Technology (Beltsville)               |               | I       |                    | I      | ·          |           |        | I                         |            |    | ı                          |            |         |
| Two-Year Independent Sub-total              | ÷             | 3,000   | ÷                  | •      | \$ 3,000   | •<br>•    | ÷      |                           | •<br>\$    | ÷  | •                          | ÷          | •       |
| Baltimore Hebrew University                 | ÷             | I       | ÷                  | ı      | \$         | ÷         | ~      | I                         | ÷          | ÷  | 1                          | \$         |         |
| Binah Institute of Advanced Judaic Studies  | 1             | 10,500  |                    | ı      | 10,500     |           |        | I                         |            |    | I                          |            | '       |
| Capitol College                             |               | ı       |                    | ı      | I          | 3,972     |        | I                         | 3,972      |    | ı                          |            | '       |
| College of Notre Dame of Maryland           |               | '       |                    | ı      | I          | •         |        | 160,998                   | 160,998    |    | 36,893                     |            | '       |
| Columbia Union College                      |               | 1,500   |                    | ı      | 1,500      | •         |        | ı                         | •          |    | ı                          | 6,         | 6,000   |
| Goucher College                             | (1)           | 30,000  |                    | ı      | 30,000     | •         |        | ı                         | •          |    | 7,920                      |            | '       |
| Hood College                                | (4)           | 34,500  |                    | 6,000  | 40,500     |           |        | ı                         |            |    | 18,160                     |            | '       |
| The Johns Hopkins University                | 29            | 295,500 |                    | ı      | 295,500    | •         |        | 3,251                     | 3,251      |    | 29,850                     | 169,       | 169,500 |
| Loyola College                              | Ŷ             | 60,000  |                    | ı      | 60,000     | •         |        | I                         | •          |    | 10,015                     |            | '       |
| Maryland Institute, College of Art          | 0             | 96,000  |                    | 3,000  | 99,000     |           |        | I                         |            |    | I                          |            | '       |
| McDaniel College                            | (-            | 77,250  |                    | ı      | 77,250     |           |        | ı                         |            |    | ı                          |            | '       |
| Mount St. Mary's College                    | (4)           | 33,000  |                    | 3,000  | 36,000     | 7,944     | _      | I                         | 7,944      | _  | 11,736                     |            | '       |
| Ner Israel Rabbinical College               |               | 6,000   |                    | ı      | 6,000      |           |        | ı                         |            |    | ı                          |            | '       |
| Sojourner-Douglass                          |               | ı       |                    | ı      | '          |           |        | ı                         |            |    | ı                          |            | I       |
| St. John's College                          | (4            | 21,000  |                    | ı      | 21,000     | •         |        | ı                         | •          |    | ı                          |            | '       |
| Saint Mary's Seminary and University        |               | '       |                    | ı      | '          | •         |        | ı                         | •          |    | ı                          |            | '       |
| Villa Julie College                         | 7             | 42,000  |                    | ı      | 42,000     |           |        | 2,690                     | 2,690      | _  | I                          | 195,       | 195,000 |
| Washington Bible College                    |               | I       |                    | ı      | ı          |           |        | I                         |            |    | ı                          |            |         |
| Washington College                          | u )           | 54,000  |                    | 6,000  | 60,000     |           |        | I                         |            |    | 8,850                      |            |         |
| Four-Year Independent Sub-total             | \$ 76         | 761,250 | <del>7</del>       | 18,000 | \$ 779,250 | \$ 11,916 | \$     | 166,939                   | \$ 178,855 |    | \$ 123,424                 | \$ 370,500 | ,500    |
| ד OUF- I כמר זווטפעשוונ אינייט די עושי-נטומ |               | UC7(I   |                    |        | NC7'K11 ¢  |           |        | 707,001                   | 2000/1 \$  |    | 1                          | 47,67      |         |

Table IVa. State Financial Aid Funds FY 2005: 2-Year and 4-Year Independent Institutions

| Child Care Studies \$ Care 1,000  |         | HOPE MD<br>Teacher<br>\$ | HOPE<br>General | Developmental<br>Disabilities |              | I      | AII           |
|---|---------|--------------------------|-----------------|-------------------------------|--------------|--------|---------------|
| Care \$ 5 1 1 1,000 11,0000 11,0000 11,000 11,000 11,000 11,000 11,000 11,000 11,000 11 |         | -                        | General         | Disabilities                  |              |        |               |
| \$ • • • • • • • • • • • • • • • • • • •  |         | ı<br>Æ                   |                 |                               | Total        | H      | Programs      |
| total \$  |         |                          | \$ 3,000        | •                             | \$ 3,000     | \$     | 429,375       |
| total \$  |         | ı                        | I               | I                             |              |        | 220,509       |
| total \$  |         | I                        | I               | I                             |              |        | 23,978        |
| tudies \$   |         | ı                        | I               | I                             |              |        | 22,600        |
| total \$ -  |         | I                        | I               | I                             |              | 1      | 35,108        |
| \$  |         | ،<br>ج                   | \$ 3,000        | ч<br>\$                       | \$ 3,000     | \$     | 731,570       |
| tudies  | - 6,000 | •                        | ı<br>ج          | ÷                             | ÷            | ۰<br>ج | 2,762         |
|   | 6,000   | I                        | I               | I                             |              |        | 10,500        |
|   | 000     | 1                        | I               | ı                             | 6,000        | 0      | 169,355       |
| arsity  | 15,000  | 155,000                  | 36,000          | 5,750                         | 248,643      | ~      | 1,234,236     |
|   | I       | 5,000                    | 3,000           | 4,750                         | 18,750       | 0      | 539,764       |
|   | 12,000  | 38,750                   | 12,000          | 4,050                         | 74,720       | 0      | 637,204       |
| The Johns Hopkins University<br>  | 27,000  | 117,500                  | 27,000          | 19,000                        | 209,660      | 0      | 1,271,063     |
|   | 40,500  | 17,500                   | 15,000          | 26,950                        | 299,300      | 0      | 1,324,926     |
|   | 45,000  | 25,000                   | 9,000           | 16,500                        | 105,515      | 10     | 652,133       |
| Maryland Institute, College of Art  | I       | 30,000                   | 22,500          | I                             | 52,500       | 0      | 587,149       |
| McDaniel College  | 39,000  | 211,250                  | 75,000          | 14,250                        | 339,500      | 0      | 1,672,592     |
| Mount St. Mary's College  | 18,000  | 165,000                  | 37,500          | I                             | 232,236      | 2      | 1,184,766     |
| Ner Israel Rabbinical College   | ı       | I                        | I               | ı                             |              |        | 124,756       |
| Sojourner-Douglass 8,500  | I       | 25,000                   | I               | 21,750                        | 55,250       | 0      | 1,155,121     |
| St. John's College  | I       | '                        | I               | ı                             |              |        | 110,150       |
| Saint Mary's Seminary and University  | ı       | '                        | I               | ı                             |              |        | 1,000         |
| Villa Julie College 7,500   | 117,000 | 305,000                  | 150,000         | 11,750                        | 786,250      | 0      | 3,125,565     |
| Washington Bible College  | I       | I                        | I               | I                             |              |        | 51,234        |
| Washington College  | 54,000  | 100,000                  | 87,000          | I                             | 249,850      | 0      | 945,835       |
| Four-Year Independent Sub-total \$ 17,000 \$  | 373,500 | \$ 1,195,000             | \$ 474,000      | \$ 124,750                    | \$ 2,678,174 |        | \$ 14,800,111 |

Table IVa. State Financial Aid Funds FY 2005: 2-Year and 4-Year Independent Institutions

| <br>r and 4                           |
|---------------------------------------|
| e IVb. State Financial Aid Recipients |

|  |       |                 | Need | Need-Based |              |       |            | Legislative |       |
|--|-------|-----------------|------|------------|--------------|-------|------------|-------------|-------|
|  |       | Campus          |      | Part-Time  | Graduate/    |       |            |             |       |
| Institutions                               | EA    | <b>Based EA</b> | GA   | Grant      | Professional | Total | Senatorial | Delegate    | Total |
| Baltimore International College            | 153   |                 | 5    | 2          | 0            | 169   | 11         | 10          | 21    |
| Hagerstown Business College                | 74    | -               | 1    | 16         | 0            | 109   | 4          | 9           | 10    |
| TESST Technology (Baltimore)               | Ś     | 5               | 0    | 0          | 0            | L     | 1          | 2           | 3     |
| TESST Technology (Towson)                  | ×     |                 | 1    | 0          | 0            | 11    | 0          | 0           | 0     |
| TESST Technology (Beltsville)              | L     |                 | 1    | 0          | 0            | 11    | 0          | 0           | 0     |
| Two-Year Independent Sub-total             | 247   | 34              | 80   | 18         | 0            | 307   | 16         | 18          | 34    |
| Baltimore Hebrew University                | 0     | 0               | 0    | 4          | 0            | 4     | 0          | 0           | 0     |
| Binah Institute of Advanced Judaic Studies | 0     | 0               | 0    | 0          | 0            | 0     | 0          | 0           | 0     |
| Capitol College                            | 37    | 5               | 4    | 5          | 0            | 48    | 10         | L           | 17    |
| College of Notre Dame of Maryland          | 197   | 4               | 19   | 32         | 0            | 252   | 72         | 38          | 110   |
| Columbia Union College                     | 147   | 5               | 10   | 10         | 0            | 172   | 13         | 14          | 27    |
| Goucher College                            | 136   |                 | 8    | 31         | 0            | 179   | 37         |             | LL    |
| Hood College                               | 229   |                 | 27   | 10         | 0            | 269   | 83         |             | 141   |
| The Johns Hopkins University               | 98    | 5               | 4    | 9          | 4            | 114   | 130        | 62          | 209   |
| Loyola College                             | 116   |                 | 9    | 6          | 0            | 133   | 71         |             | 118   |
| Maryland Institute, College of Art         | 109   |                 | 9    | 9          | 0            | 123   | 38         | 37          | 75    |
| McDaniel College                           | 371   | S               | 8    | 1          | 0            | 385   | 122        | 66          | 188   |
| Mount St. Mary's College                   | 208   |                 | 17   | 9          | 0            | 235   | 86         | 83          | 169   |
| Ner Israel Rabbinical College              | 37    |                 | 2    | 0          | 0            | 40    | 1          | 1           | 0     |
| Sojourner-Douglass                         | 425   | 28              | 1    | 23         | 0            | 477   | 22         | 22          | 44    |
| St. John's College                         | 17    | 0               | 3    | 0          | 0            | 20    | 9          | S           | 11    |
| Saint Mary's Seminary and University       | 0     |                 | 0    | 0          | 0            | 0     | 1          | 0           | 1     |
| Villa Julie College                        | 565   |                 | 45   | 11         | 0            | 630   | 256        | 149         | 405   |
| Washington Bible College                   | 15    | 5               | 1    | 4          | 0            | 22    | 4          | ω           | L     |
| Washington College                         | 161   |                 | 7    | 0          | 0            | 170   | 84         | 61          | 145   |
| Four-Year Independent Sub-total            | 2,868 | 75              | 168  | 158        | 4            | 3,273 | 1,036      | 710         | 1,746 |

|  | F.            | <b>Merit-Based</b> |       |        | <b>Unique Populations</b> | S     | Career Occupational | cupational |
|--|---------------|--------------------|-------|--------|---------------------------|-------|---------------------|------------|
|  | Distinguished |                    |       |        | Teach for                 |       | Christa             |            |
| Institutions                               | Scholar       | DS Teacher         | Total | Conroy | the Health of It          | Total | McAuliffe           | Nursing    |
| Baltimore International College            | 0             | 0                  | 0     | 0      | 0                         | 0     | 0                   | 0          |
| Hagerstown Business College                | 0             | 0                  | 0     | 0      | 0                         | 0     | 0                   | 0          |
| TESST Technology (Baltimore)               | 1             | 0                  | 1     | 0      |                           | 0     | 0                   | 0          |
| TESST Technology (Towson)                  | 0             | 0                  | 0     | 0      | 0                         | 0     | 0                   | 0          |
| TESST Technology (Beltsville)              | 0             | 0                  | 0     | 0      |                           | 0     | 0                   | 0          |
| Two-Year Independent Sub-total             | 1             | 0                  | 1     | 0      | 0                         | 0     | 0                   | 0          |
| Baltimore Hebrew University                | 0             | 0                  | 0     | 0      | 0                         | 0     | 0                   | 0          |
| Binah Institute of Advanced Judaic Studies | 4             | 0 1                | 4     | C      | 0                         | 0     | 0                   | 0          |
| Capitol College                            | 0             | 0                  | 0     | 1      | 0                         | 1     | 0                   | 0          |
| College of Notre Dame of Maryland          | 0             | 0                  | 0     | C      | ) 87                      | 87    | L .                 | 0          |
| Columbia Union College                     | 1             | 0                  | 1     | C      | 0                         | 0     |                     | 7          |
| Goucher College                            | 10            | 0                  | 10    | 0      | 0                         | 0     |                     | 0          |
| Hood College                               | 12            | 5                  | 14    | 0      | 0                         | 0     | 2                   | 0          |
| The Johns Hopkins University               | 98            | 0                  | 98    | 0      | 1                         | 1     | 9                   | 53         |
| Loyola College                             | 20            | 0                  | 20    | 0      | 0                         | 0     | 1                   | 0          |
| Maryland Institute, College of Art         | 33            | 1                  | 34    | 0      |                           | 0     | 0                   | 0          |
| McDaniel College                           | 27            | 0                  | 27    | 0      |                           | 0     | 0                   | 0          |
| Mount St. Mary's College                   | 11            | 1                  | 12    | 1      | 0                         | 1     | 1                   | 0          |
| Ner Israel Rabbinical College              | 2             | 0                  | 2     | 0      |                           | 0     |                     | 0          |
| Sojourner-Douglass                         | 0             | 0                  | 0     | 0      | 0                         | 0     | 0                   | 0          |
| St. John's College                         | 2             | ۰ 0<br>۲           | 7     | 0      | 0                         | 0     | 0                   | 0          |
| Saint Mary's Seminary and University       | 0             | 0                  | 0     | 0      | 0                         | 0     | 0                   | 0          |
| Villa Julie College                        | 14            | 1 0                | 14    | C      | 1                         | -     | 0                   | 62         |
| Washington Bible College                   | 0             | 0                  | 0     | 0      | 0 (                       | 0     | 0                   | 0          |
| Washington College                         | 18            | 2                  | 20    | C      | 0                         | C     | 1                   | 0          |
| Four-Year Independent Sub-total            | 257           | 9                  | 263   | 7      | 89                        | 91    | 20                  | 117        |

Table IVb. State Financial Aid Recipients FY 2005: 2-Year and 4-Year Independent Institutions

|  |       |                     | Career Occupational | upational |               |       | Total    |
|--|-------|---------------------|---------------------|-----------|---------------|-------|----------|
|  | Child | <b>HOPE Science</b> | HOPE MD             | HOPE      | Developmental |       | ЧI       |
| Institutions                               | Care  | & Tech              | Teacher             | General   | Disabilities  | Total | Programs |
| Baltimore International College            | 0     | 0                   | 0                   | 1         | 0             | 1     | 191      |
| Hagerstown Business College                | 0     | 0                   | 0                   | 0         | 0             | 0     | 119      |
| TESST Technology (Baltimore)               | 0     | 0                   | 0                   | 0         | 0             | 0     | 11       |
| TESST Technology (Towson)                  | 0     | 0                   | 0                   | 0         | 0             | 0     | 11       |
| TESST Technology (Beltsville)              | 0     | 0                   | 0                   | 0         | 0             | 0     | 11       |
| Two-Year Independent Sub-total             | 0     | 0                   | 0                   | 1         | 0             | 1     | 343      |
| Baltimore Hebrew University                | 0     | 0                   | 0                   | 0         | 0             | 0     | 4        |
| Binah Institute of Advanced Judaic Studies | 0     | 0                   | 0                   | 0         | 0             | 0     | 4        |
| Capitol College                            | 0     | 5                   | 0                   | 0         | 0             | 2     | 68       |
| College of Notre Dame of Maryland          | 0     | 5                   | 41                  | 12        | 5             | 70    | 519      |
| Columbia Union College                     | 0     | 0                   | 1                   | 1         | 2             | 9     | 206      |
| Goucher College                            | 0     | 4                   | 6                   | 4         | 2             | 21    | 287      |
| Hood College                               | 1     | 6                   | 26                  | 6         | 6             | 56    | 480      |
| The Johns Hopkins University               | 0     | 14                  |                     | 4         | 12            | 95    | 517      |
| Loyola College                             | 0     | 15                  | 9                   | 3         | 6             | 34    | 305      |
| Maryland Institute, College of Art         | 0     | 0                   |                     | 8         | 0             | 14    | 246      |
| McDaniel College                           | 0     | 13                  |                     | 26        | 7             | 90    | 069      |
| Mount St. Mary's College                   | 0     | 9                   | 36                  | 13        | 0             | 56    | 473      |
| Ner Israel Rabbinical College              | 0     | 0                   | 0                   | 0         | 0             | 0     | 44       |
| Sojourner-Douglass                         | 5     | 0                   |                     | 0         | 11            | 21    | 542      |
| St. John's College                         | 0     | 0                   |                     | 0         | 0             | 0     | 38       |
| Saint Mary's Seminary and University       | 0     | 0                   |                     | 0         | 0             | 0     | 1        |
| Villa Julie College                        | 9     | 41                  | 61                  | 51        | 9             | 227   | 1277     |
| Washington Bible College                   | 0     | 0                   | 0                   | 0         | 0             | 0     | 29       |
| Washington College                         | 0     | 18                  |                     | 29        | 0             | 69    | 404      |
| Four-Year Independent Sub-total            | 12    | 127                 | 262                 | 160       | 63            | 761   | 6,134    |
|  |       |                     |                     |           |               |       |          |

Table IVb. State Financial Aid Recipients FY 2005: 2-Year and 4-Year Independent Institutions

Table Va. State Financial Aid Funds FY 2005: Community Colleges and 4-Year Public Institutions

|  |               |         |             | Ne          | Need-Based | sed         |              |                |                 |              | Le      | Legislative |             |          |
|--|---------------|---------|-------------|-------------|------------|-------------|--------------|----------------|-----------------|--------------|---------|-------------|-------------|----------|
|  |               |         | Campus      |             | ľ          | Part-Time   | Graduate &   | Need-Based     | ed              |              |         | D           | Legislative | ative    |
| Institutions   | EA            | B       | Based EA    | GA          |            | Grant       | Professional | Total          |                 | Senatorial   |         | Delegate    | Total       | al       |
| Allegany College of Maryland                               | \$ 146,850    | 0<br>8  | 35,366      | \$ 16,350   | 50 \$      | 19,665      | ۰<br>۲       | \$ 218,231     |                 | \$ 24,650    | 0<br>8  | 16,920      | <b>\$</b>   | 41,570   |
| Anne Arundel Community College                             | 148,100       | 0       | 53,012      |             | 00         | 120,912     | 1            | 333,924        | 124             | 120,825      |         | 54,822      | 1           | 175,647  |
| Baltimore City Community College                           | 403,700       | 0       | 122,916     | 15,000      | 00         | 283,290     | '            | 824,906        | 906             | 106,400      | 0       | 38,470      | <u>1</u>    | 144,870  |
| Carroll Community College                                  | 51,950        | 0       | 12,216      |             | ı          | 16,596      | '            | 80,762         | 762             | 20,750       | 0       | 13,600      | 34          | 34,350   |
| Cecil Community College                                    | 26,050        | 0       | 8,068       | 1,000       | 00         | 18,409      | ı            | 53,527         | 527             | 12,100       | 0       | 6,500       | 18          | 18,600   |
| Chesapeake College   | 80,750        | 0       | 17,268      | 6,550       | 50         | 43,428      | '            | 147,996        | 96              | 26,550       | 0       | 17,070      | 43          | 43,620   |
| College of Southern Maryland                               | 175,800       | 0       | 22,774      | 9,600       | 00         | 57,235      | '            | 265,409        | 60;             | 44,200       | 0       | 49,849      | 92          | 94,049   |
| Community College of Baltimore County                      | 484,950       | 0       | 155,871     | 38,500      | 00         | 319,893     | ı            | 999,214        | 214             | 240,100      | 0       | 111,670     | 351         | 351,770  |
| Frederick Community College                                | 60,000        | 0       | 15,006      |             |            | 32,299      | ı            | 107,305        | 305             | 34,350       | 0       | 20,500      | 54          | 54,850   |
| Garrett College  | 45,650        | 0       | 4,174       |             | ī          | 6,171       | '            | 55,995         | 95              | 3,500        | 0       | 1,688       | α,          | 5,188    |
| Hagerstown Community College                               | 81,900        | 0       | 16,288      | 1,100       | 00         | 26,191      | '            | 125,479        | 179             | 21,100       | 0       | 26,155      | 47          | 47,255   |
| Harford Community College                                  | 65,750        | 0       | 27,524      |             |            | 49,368      | ı            | 142,642        | 542             | 27,550       | 0       | 30,425      | 57          | 57,975   |
| Howard Community College                                   | 218,200       | 0       | 22,849      | 16,200      | 00         | 47,751      | '            | 305,000        | 000             | 36,475       | 5       | 15,197      | 51          | 51,672   |
| Montgomery College   | 1,005,300     | 0       | 94,865      | 125,550     | 50         | 215,132     | ı            | 1,440,847      | 347             | 163,750      | 0       | 95,275      | 259         | 259,025  |
| Prince George's Community College                          | 370,800       | 0       | 56,934      | 29,550      | 50         | 192,454     | ı            | 649,738        | 738             | 80,700       | 0       | 64,785      | 145         | 145,485  |
| Wor-Wic Community College                                  | 84,750        | 0       | 36,196      | 4,200       | 00         | 98,713      | I            | 223,859        | 359             | 30,100       | 0       | 23,900      | 54          | 54,000   |
|  |               |         |             |             |            |             | ÷            |                |                 |              |         |             | 023 - 4     | 2000     |
| Community Colleges Sub-total                               | 00c,0c4,c ¢   | A<br>D  | /76,10/     | 000°°C/7 ¢  |            | 10c,14c,1 ¢ | •            | \$ 0,4/4,654   |                 | 001,666 ¢    | ►       | 020,000     | 076'6/C'1 ¢ | 0766     |
| Bowie State University                                     | \$ 2,060,900  | 0<br>\$ | 77,746      | \$ 358,900  | \$ 00      | 27,944      | \$ 6,000     | \$ 2,531,490   |                 | \$ 194,250   | 0<br>\$ | 120,670     | \$ 314      | 314,920  |
| Coppin State University                                    | 1,368,750     | 0       | 110,852     | 274,300     | 00         | 47,779      | 1,000        | 1,802,681      | 581             | 205,425      | 5       | 74,400      | 279         | 279,825  |
| Frostburg State University                                 | 1,856,950     | 0       | 96,072      | 528,300     | 00         | 7,781       | ı            | 2,489,103      | 03              | 239,550      | 0       | 149,512     | 389         | 389,062  |
| Salisbury University                                       | 1,576,900     | 0       | 66,812      | 255,500     | 00         | 11,045      | 3,892        | 1,914,149      | 49              | 341,100      | 0       | 229,558     | 570         | 570,658  |
| Towson University  | 4,271,100     | 0       | 120,290     | 511,750     | 50         | 28,701      | ı            | 4,931,841      | 341             | 599,150      | 0       | 380,131     | 616         | 979,281  |
| University of Baltimore                                    | 358,350       | 0       | 19,456      | 11,600      | 00         | 25,857      | 37,226       | 452,489        | 189             | 131,875      | 5       | 65,159      | 197         | 197,034  |
| University of Maryland, Baltimore                          | 363,300       | 0       | 10,934      | 3,600       | 00         | 6,945       | 125,352      | 510,131        | 31              | 339,750      | 0       | 194,800     | 534         | 534,550  |
| University of Maryland Baltimore County                    | 3,906,200     | 0       | 138,150     | 658,670     | 70         | 38,323      | ı            | 4,741,343      | 343             | 421,600      | 0       | 226,005     | 647         | 647,605  |
| University of Maryland, College Park                       | 7,468,800     | 0       | 175,059     | 1,642,450   | 50         | 28,619      | ı            | 9,314,928      | 128             | 1,057,625    | 5       | 758,542     | 1,816       | ,816,167 |
| University of Maryland Eastern Shore                       | 1,716,800     | 0       | 68,170      | 714,500     | 00         | 11,716      | '            | 2,511,186      | 86              | 133,350      | 0       | 91,045      | 224         | 224,395  |
| University of Maryland University College                  | 530,450       | 0       | 20,059      | 8,850       | 50         | 124,762     | '            | 684,121        | 21              | 104,500      | 0       | 49,300      | 153         | 153,800  |
| University of Maryland University College (Asian Division) | 750           | 0       | '           |             | ı          | ı           | ı            |                | 750             |              |         | ·           |             | ı        |
| Morgan State University                                    | 2,798,250     | 0       | 118,748     | 727,050     | 50         | 22,090      | ı            | 3,666,138      | 38              | 341,143      | 3       | 190,691     | 531         | 531,834  |
| St. Mary's College of Maryland                             | 614,950       | 0       | 12,066      | 161,350     | 50         | 1,589       | ı            | 789,955        | <del>1</del> 55 | 113,400      | 0       | 94,290      | 207         | 207,690  |
| Four Voor Public Sub-fotol                                 | \$ 78 807 75U |         | ¢ 1 034 414 | ¢ 5 856 870 | 30 ¢       | 383 151     | ¢ 173.470    | \$UE UVE 9E \$ |                 | ¢ 1 777 718  |         | ¢ 7 674 103 | ¢ 6 816 871 | 6 871    |
| FOUF-YEAF FUDIIC SUD-10141                                 | C+,240,02 ¢   |         |             |             |            | 101,000     |              |                |                 | \$ 4,222,1 I |         | ,024,1UJ    | ¢ 0,040     | 170,0    |
|  |               |         |             |             |            |             |              |                |                 |              |         |             |             | ĺ        |

Table Va. State Financial Aid Funds FY 2005: Community Colleges and 4-Year Public Institutions

|  |               | W       | Merit-Based | Ч    |                    |            | Unique        | Unique Populations | SI         | Саг         | Career Occupational | tional     | 1       |
|--|---------------|---------|-------------|------|--------------------|------------|---------------|--------------------|------------|-------------|---------------------|------------|---------|
|  | Distinguished | shed    | DS          | Meri | <b>Merit-Based</b> |            | Tea           | Teach for the      |            |             | Christa             |            |         |
| Institutions   | Scholar       | ч       | Teacher     | T    | Total              | Conroy     | He            | Health of It       | Total      | Firefighter | • McAuliffe         | Nursing    | ing     |
| Allegany College of Maryland                               | \$<br>3       | 3,000   | ،<br>ج      | ÷    | 3,000              | \$ 5,299   | 6<br>8        | ı                  | \$ 5,299   | ۰<br>۲      | \$                  | \$ 10,     | 10,361  |
| Anne Arundel Community College                             | 'n            | 3,000   | I           |      | 3,000              | 6,260      | 0             | ı                  | 6,260      | 10,392      | I                   | 36,        | 36,985  |
| Baltimore City Community College                           |               | ī       | I           |      | ı                  | 2,017      | 7             | ı                  | 2,017      | ı           | I                   | ω,         | 3,105   |
| Carroll Community College                                  | 'n            | 3,000   | I           |      | 3,000              | 694        | 4             | ı                  | 694        | 1,975       | I                   | 19,        | 19,847  |
| Cecil Community College                                    | 1,            | 1,500   | ı           |      | 1,500              | 646        | 9             | ı                  | 646        | I           | I                   | 10,        | 10,478  |
| Chesapeake College   |               | ,       | 1           |      | ı                  | 3,957      | 7             | ı                  | 3,957      | 721         | 1                   | 34,        | 34,474  |
| College of Southern Maryland                               | ,ю,           | 3,000   | ı           |      | 3,000              | 9,531      | 1             | ı                  | 9,531      | 4,683       | I                   | 30,        | 30,083  |
| Community College of Baltimore County                      | 15,           | 15,000  | I           |      | 15,000             | 642        | 2             | 1,042              | 1,684      | 12,899      | I                   | 201,       | 201,479 |
| Frederick Community College                                | 1,            | 1,500   |             |      | 1,500              |            |               | '                  | '          | 14,947      | ·                   | 22,        | 22,894  |
| Garrett College  |               | ı       | '           |      | '                  |            |               | '                  | '          | '           | I                   |            | ·       |
| Hagerstown Community College                               | ,             | 3,000   | I           |      | 3,000              |            |               | ı                  | 1          | 1,232       | I                   | ,6         | 9,631   |
| Harford Community College                                  |               | ī       | 1           |      | '                  | 1,186      | 6             | 1                  | 1,186      | 260         | ·                   | 39,        | 39,860  |
| Howard Community College                                   |               |         | ı           |      | ı                  | 737        | 7             | 3,315              | 4,052      | I           | I                   | 42,        | 42,827  |
| Montgomery College   | 13,           | 13,500  | '           |      | 13,500             | 9,213      | 3             | '                  | 9,213      | 5,167       | I                   | 46,        | 46,354  |
| Prince George's Community College                          | ,<br>С        | 3,000   | '           |      | 3,000              | 7,633      | 3             | '                  | 7,633      | 28,422      | I                   | ,6         | 9,819   |
| Wor-Wic Community College                                  | , с,          | 3,000   | ı           |      | 3,000              | 2,154      | 4             | '                  | 2,154      | 5,124       | I                   | 73,        | 73,295  |
|  |               |         |             |      |                    |            |               |                    |            |             |                     |            |         |
| Community Colleges Sub-total                               | \$ 52,        | 52,500  | ۰<br>ج      | ÷    | 52,500             | \$ 49,969  | <del>\$</del> | 4,357              | \$ 54,326  | \$ 85,822   | ÷                   | \$ 591,    | 591,492 |
| Bowie State University                                     | \$ 6,         | 6,000   | ۰<br>۲      | Ś    | 6,000              | \$ 49,763  | ж<br>Х        | ·                  | \$ 49,763  | s,          | \$ 17,734           | Ś          | 37,660  |
| Coppin State University                                    |               | ı       | 1           |      | ı                  | 22,270     | 0             | '                  | 22,270     | ı           | I                   | 43,        | 43,533  |
| Frostburg State University                                 | 34,           | 34,500  | 6,000       |      | 40,500             | 34,657     | 7             | ı                  | 34,657     | I           | 7,026               |            | ı       |
| Salisbury University                                       | 64,           | 64,500  | 15,000      |      | 79,500             | 5,976      | 6             | 1                  | 5,976      | ı           | I                   | 185,       | 185,626 |
| Towson University  | 144,          | 144,000 | 6,000       | -    | 150,000            | 34,814     | 4             | 13,306             | 48,120     | I           | 79,389              |            | 72,000  |
| University of Baltimore                                    | 4             | 4,500   | '           |      | 4,500              | 12,756     | 9             | '                  | 12,756     | I           |                     |            | ·       |
| University of Maryland, Baltimore                          | ,             | 3,000   | '           |      | 3,000              | 26,848     | 8             | '                  | 26,848     | ı           | I                   | 401,       | 401,600 |
| University of Maryland Baltimore County                    | 342,000       | 000     | 3,000       |      | 345,000            | 34,746     | 9             | '                  | 34,746     | 111,701     | 50,533              |            | ·       |
| University of Maryland, College Park                       | 2,164,500     | 500     | 40,500      |      | 2,205,000          | 96,930     | 0             | '                  | 96,930     | 5,899       | 215,651             |            | ı       |
| University of Maryland Eastern Shore                       | 6,            | 6,000   | 1           |      | 6,000              |            |               | 1                  | '          | '           | 1,128               |            | ı       |
| University of Maryland University College                  | 1,            | 1,500   | ı           |      | 1,500              | 2,712      | 2             | '                  | 2,712      | 70,851      | 11,859              |            | ı       |
| University of Maryland University College (Asian Division) |               |         | '           |      | '                  |            |               | '                  | '          | ı           | I                   |            | ·       |
| Morgan State University                                    | 15,           | 15,000  | 3,000       |      | 18,000             | 30,221     | 1             | '                  | 30,221     | I           |                     |            | ·       |
| St. Mary's College of Maryland                             | 217,          | 217,500 | 6,000       |      | 223,500            |            | ī             | ı                  | I          | I           | I                   |            | ı       |
| Four-Year Public Sub-total                                 | \$ 3,003,000  |         | \$ 79,500   |      | \$ 3,082,500       | \$ 351,693 | <del>8</del>  | 13,306             | \$ 364,999 | \$ 188,451  | \$ 383,320          | \$ 740,419 | ,419    |
|  |               |         |             |      |                    |            |               |                    |            |             |                     |            |         |

Table Va. State Financial Aid Funds FY 2005: Community Colleges and 4-Year Public Institutions

|  |       |                   |           |                | Career       | Career Occupational | nal          |          |          |                       |              | To                    | Total     |
|--|-------|-------------------|-----------|----------------|--------------|---------------------|--------------|----------|----------|-----------------------|--------------|-----------------------|-----------|
|  | Physi | Physical & Occup. | Child     | HOPE           | HOPE         | PE                  | HOPE         | HOPE     | CC De    | HOPE CC Developmental |              | All                   |           |
| Institutions   | •     | Therapy           | Care      | Science & Tech | IW           | eacher              | General      | Transfer | fer D    | Disabilities          | Total        | $\operatorname{Prog}$ | Programs  |
| Allesany Collese of Maryland                               | S     | 2.000             | \$ 250    | ÷              | ÷            | <del>ب</del>        | 1.000        | Ś        | ŝ        | 5.764                 | \$ 19.375    | \$                    | 287.475   |
| Anne Arundel Community College                             |       | I                 | Ξ.        |                |              | 3,500               |              |          |          |                       |              | S                     | 581,458   |
| Baltimore City Community College                           |       | ı                 | 3,000     |                |              | ı                   | 1            |          | ı        | 31,759                | 37,864       | 1,0                   | ,009,657  |
| Carroll Community College                                  |       |                   | ı         |                |              | 9,000               | ı            |          | ı        | 2,000                 | 32,822       | 1                     | 151,628   |
| Cecil Community College                                    |       | I                 | '         |                |              | 1,000               | 1            |          |          | 2,000                 | 13,478       |                       | 87,751    |
| Chesapeake College   |       | '                 | 1,750     |                |              | 6,500               | ·            |          | ,        | 1,558                 | 45,003       | 0                     | 240,576   |
| College of Southern Maryland                               |       | ı                 | 2,000     |                |              | 4,000               | 1            |          | ı        | 4,068                 | 44,834       | 4                     | 416,823   |
| Community College of Baltimore County                      |       | 8,000             | 2,500     |                |              | 2,500               | 1,000        |          | ,        | 42,762                | 271, 140     | 1,6                   | 1,638,808 |
| Frederick Community College                                |       | '                 | '         |                |              |                     |              |          | ,        | 1,500                 | 39,341       | 0                     | 202,996   |
| Garrett College  |       | I                 | '         |                |              | 2,000               | 1            |          |          | ı                     | 2,000        |                       | 63,183    |
| Hagerstown Community College                               |       | I                 | 750       |                |              | ı                   | 1            |          | ,        | I                     | 11,613       | 1                     | 187,347   |
| Harford Community College                                  |       | I                 | 2,000     |                |              | 4,000               | 1            |          | ı        | 2,248                 | 48,368       | 6                     | 250,171   |
| Howard Community College                                   |       | I                 | 500       |                |              | ı                   | I            |          | ı        | 3,000                 | 46,327       | 4                     | 407,051   |
| Montgomery College   |       | ı                 | 3,750     |                |              | 500                 | 1            |          | ı        | 13,800                | 69,571       | 1,7                   | l,792,156 |
| Prince George's Community College                          |       | I                 | 2,500     | 2,000          | _            | 500                 | ı            |          | ·        | 20,900                | 64,141       | 8                     | 869,997   |
| Wor-Wic Community College                                  |       |                   | 2,250     | 1,000          | _            | 1,000               |              |          |          |                       | 82,669       | ŝ                     | 365,682   |
| Community Colleges Sub-total                               | ÷     | 10,000            | \$ 22,500 | \$ 3,000       | ∻            | 34,500 \$           | 2,000        | ÷        | ↔<br>'   | 141,859               | \$ 891,173   | \$<br>8,5             | 8,552,759 |
| Bowie State University                                     | ÷     | ı                 | \$ 9,500  | \$ 6,000       | ÷            | 118,750 \$          | 16,500       | Ś        | ,<br>S   | 72,750                | \$ 278,894   | \$ 3,1                | 3,181,067 |
| Coppin State University                                    |       | ı                 | 8,500     |                |              | 41,250              | 18,000       |          | ı        | 82,450                | 193,733      | 2,2                   | 2,298,509 |
| Frostburg State University                                 |       |                   | 14,000    | 48,000         |              | 770,000             | 109,500      |          | ı        | 3,000                 | 951,526      | 3,9                   | 3,904,848 |
| Salisbury University                                       |       | ı                 | '         | 94,500         |              | 851,250             | 147,000      |          | ı        | 24,050                | 1,302,426    | 3,8                   | 3,872,709 |
| Towson University  |       | 18,000            | 9,000     | 139,500        | 1            | ,938,750            | 318,000      |          | 1,500    | 75,000                | 2,651,139    | 8,7                   | 8,760,381 |
| University of Baltimore                                    |       | I                 | '         |                |              | ,                   | 9,000        |          | ,        | 17,800                | 26,800       | 9                     | 693,579   |
| University of Maryland, Baltimore                          |       | 10,000            | '         |                |              | ,                   | 13,500       |          | ,        | 178,500               | 603,600      | 1,6                   | 1,678,129 |
| University of Maryland Baltimore County                    |       |                   | '         | 259,500        |              | 206,250             | 84,000       |          | ,        | 42,250                | 754,234      | 6,5                   | 6,522,928 |
| University of Maryland, College Park                       |       | I                 | 2,000     | 588,000        |              | 950,000             | 312,000      |          | ,        | 16,500                | 2,090,050    | 15,5                  | 5,523,075 |
| University of Maryland Eastern Shore                       |       | 4,000             | 6,000     | 12,000         |              | 17,500              | 12,000       |          | ,        | 19,500                | 72,128       | 2,8                   | 2,813,709 |
| University of Maryland University College                  |       | ı                 | '         |                |              | 2,500               | 1,500        |          | ,        | 6,300                 | 93,010       | 6                     | 935,143   |
| University of Maryland University College (Asian Division) |       | I                 | '         |                |              |                     |              |          | ,        | I                     | I            |                       | 750       |
| Morgan State University                                    |       | I                 | 2,000     | 27,000         |              | 36,250              | 7,500        |          | ,        | 49,900                | 122,650      | 4,3                   | 4,368,843 |
| St. Mary's College of Maryland                             |       |                   | ı         | 60,000         |              | 241,250             | 39,000       |          | ı        | ı                     | 340,250      | 1,5                   | 1,561,395 |
| Four-Year Public Sub-total                                 | ÷     | 32,000            | \$ 51,000 | \$ 1,234,500   | \$ 5,173,750 |                     | \$ 1,087,500 | ∻        | 1,500 \$ | 588,000               | \$ 9,480,440 | \$ 56,115,065         | 15,065    |

|  |        |                 | Need-Based | ased      |                                 |            |            | Legislative |             |
|--|--------|-----------------|------------|-----------|---------------------------------|------------|------------|-------------|-------------|
|  | ļ      | Campus          | č          | Part-Time | Part-Time Graduate & Need-Based | Weed-Based |            |             | Legislative |
| Institutions   | EA     | <b>Based EA</b> | GA         | Grant     | <b>Protessional</b>             | lotal      | Senatorial | Delegate    | 1 otal      |
| Allegany College of Maryland                               | 203    | 41              | 10         | 31        | 0                               | 285        | 28         | 28          | 56          |
| Anne Arundel Community College                             | 203    | 67              | L          | 177       |                                 | 454        | 208        | 74          | 282         |
| Baltimore City Community College                           | 639    | 255             | 13         | 583       |                                 | 1,490      | 66         | 55          | 154         |
| Carroll Community College                                  | 89     | 18              | 0          | 50        | 0                               | 157        | 30         | 12          | 42          |
| Cecil Community College                                    | 37     | 11              | 2          | 46        |                                 | 96         | 23         | 22          | 45          |
| Chesapeake College   | 117    | 26              | L          | 104       | 0                               | 254        | 51         | 30          | 81          |
| College of Southern Maryland                               | 254    | 27              | 5          | 112       |                                 | 398        | 69         | 101         | 170         |
| Community College of Baltimore County                      | 642    | 221             | 30         | LLL       |                                 | 1,670      | 308        | 190         | 498         |
| Frederick Community College                                | 83     | 20              | 0          | 94        |                                 | 197        | 50         | 25          | 75          |
| Garrett College  | 65     | ŝ               | 0          | 20        |                                 | 88         | 5          |             | 6           |
| Hagerstown Community College                               | 119    | 25              | 1          | 4         | 0                               | 189        | 26         | 44          | 70          |
| Harford Community College                                  | 95     | 36              | 0          | 150       |                                 | 281        | 54         |             | 91          |
| Howard Community College                                   | 286    | 21              | 8          | 111       | 0                               | 426        | 36         |             | 58          |
| Montgomery College   | 1,222  | 96              | 55         | 631       | 0                               | 2,004      | 205        | 95          | 300         |
| Prince George's Community College                          | 599    | 90              | 22         | 351       | 0                               | 1,062      | 95         |             | 184         |
| Wor-Wic Community College                                  | 135    | 54              | Э          | 236       | 0                               | 428        | 45         | 68          | 113         |
| Community Colleges Sub-total                               | 4,788  | 1,011           | 163        | 3,517     | 0                               | 9,479      | 1,332      | 896         | 2,228       |
| Bowie State University                                     | 1,047  | 39              | 51         | 126       | ∞                               | 1,271      | 207        | 139         | 346         |
| Coppin State University                                    | 843    | 73              | 50         | 107       | -                               | 1,074      | 172        | 74          | 246         |
| Frostburg State University                                 | 893    | 52              | 73         | 10        |                                 | 1,028      | 265        | 202         | 467         |
| Salisbury University                                       | 773    |                 | 34         | 39        | ŝ                               | 879        | 400        | 318         | 718         |
| Towson University  | 2,031  |                 | 60         | 62        |                                 | 2,211      | 747        | 507         | 1,254       |
| University of Baltimore                                    | 195    |                 | 5          | 38        | 39                              | 284        | 140        | 74          | 214         |
| University of Maryland, Baltimore                          | 198    |                 | 1          | 14        | , ,                             | 357        | 330        | 189         | 519         |
| University of Maryland Baltimore County                    | 1,708  |                 | 65         | 63        |                                 | 1,888      | 516        | 284         | 800         |
| University of Maryland, College Park                       | 3,371  |                 | 175        | 31        |                                 | 3,699      | 1,146      | 825         | 1,971       |
| University of Maryland Eastern Shore                       | 773    |                 | 103        | 24        |                                 | 937        | 131        | 112         | 243         |
| University of Maryland University College                  | 343    | 14              | 5          | 201       |                                 | 560        | 129        | 73          | 202         |
| University of Maryland University College (Asian Division) | 1      |                 | 0          | 0         | 0                               | 1          | 0          | 0           | 0           |
| Morgan State University                                    | 1,314  | 59              | 96         | 30        |                                 | 1,499      | 346        | 200         | 546         |
| St. Mary's College of Maryland                             | 245    | S               | 14         | 7         |                                 | 266        | 134        | 106         | 240         |
| Four-Year Public Sub-total                                 | 13,735 | 565             | 726        | 747       | 181                             | 15,954     | 4,663      | 3,103       | 7,766       |

Table Vb. State Financial Aid Recipients FY 2005: Community Colleges and 4-Year Public Institutions

|  | M             | Merit-Based |       | U      | Unique Populations | su    | Caree       | <b>Career Occupationa</b> | onal    |
|--|---------------|-------------|-------|--------|--------------------|-------|-------------|---------------------------|---------|
|  | Distinguished | DS          | Ē     | c      | Teach for the      | Ē     | ł           | Christa                   |         |
| Institutions   | Scholar       | Teacher     | Total | Conroy | Health of It       | Total | Firefighter | McAuliffe                 | Nursing |
| Allegany College of Maryland                               | 1             | 0           | 1     | 7      | 0                  | 5     | 0           | 0                         | 9       |
| Anne Arundel Community College                             | 1             | 0           | 1     | 4      | 0                  | 4     | 10          | 0                         | 21      |
| Baltimore City Community College                           | 0             | 0           | 0     | 2      | 0                  | 5     | 0           | 0                         | . 3     |
| Carroll Community College                                  | 1             | 0           |       | 1      | 0                  | 1     | 1           | 0                         | 11      |
| Cecil Community College                                    | 1             | 0           | 1     | 1      | 0                  | 1     | 0           | 0                         | 9       |
| Chesapeake College   | 0             | 0           | 0     | 2      | 0                  | 7     | 1           | 0                         | 17      |
| College of Southern Maryland                               | 1             | 0           |       | 4      | 0                  | 4     | 7           | 0                         | 13      |
| Community College of Baltimore County                      | 9             | 0           | 9     | 1      | 1                  | 5     | 14          | 0                         | 126     |
| Frederick Community College                                | 1             | 0           | 1     | 0      | 0                  | 0     | 9           | 0                         |         |
| Garrett College  | 0             | 0           | 0     | 0      | 0                  | 0     | 0           | 0                         | 0       |
| Hagerstown Community College                               | 1             | 0           | 1     | 0      | 0                  | 0     | 1           | 0                         |         |
| Harford Community College                                  | 0             | 0           | 0     | 1      | 0                  | 1     | 1           | 0                         |         |
| Howard Community College                                   | 0             | 0           | 0     | 1      | 2                  | 3     | 0           | 0                         |         |
| Montgomery College   | 5             | 0           | 5     | ŝ      | 0                  | 3     | 9           | 0                         | ) 23    |
| Prince George's Community College                          | 1             | 0           | 1     | ŝ      | 0                  | 3     | 23          | 0                         |         |
| Wor-Wic Community College                                  | 1             | 0           | 1     | 1      | 0                  | 1     | 4           | 0                         | ) 54    |
| Community Colleges Sub-total                               | 20            | 0           | 20    | 26     | 3                  | 29    | 74          | 0                         | 344     |
| Bowie State University                                     | 0             | 0           | 2     | 11     | 0                  | 11    | 0           | (A                        | 12      |
| Coppin State University                                    | 0             | 0           | 0     | S      | 0                  | S     | 0           | U                         | 15      |
| Frostburg State University                                 | 12            | 2           | 14    | 9      | 0                  | 9     | 0           | _                         | 0       |
| Salisbury University                                       | 22            | 5           | 27    | 1      | 0                  | -     | 0           | 0                         | 62      |
| Towson University  | 50            | 2           | 52    | 9      | 8                  | 14    | 0           | ×                         |         |
| University of Baltimore                                    | 2             | 0           | 2     | 2      | 0                  | 7     | 0           | 0                         |         |
| University of Maryland, Baltimore                          | 1             | 0           | -     | 4      | 0                  | 4     | 0           | 0                         | 139     |
| University of Maryland Baltimore County                    | 117           | 1           | 118   | 5      | 0                  | ŝ     | 34          | 9                         | 0       |
| University of Maryland, College Park                       | 736           | 14          | 750   | 16     | 0                  | 16    |             | 20                        | 0       |
| University of Maryland Eastern Shore                       | 2             | 0           | 2     | 0      | 0                  | 0     | 0           | _                         | 0       |
| University of Maryland University College                  | 1             | 0           | 1     | 2      | 0                  | 7     | 33          | -                         | 0       |
| University of Maryland University College (Asian Division) | 0             | 0           | 0     | 0      | 0                  | 0     | 0           | U                         | 0       |
| Morgan State University                                    | 5             | 1           | 9     | 7      | 0                  | L     | 0           | 0                         | 0       |
| St. Mary's College of Maryland                             | 74            | 2           | 76    | 0      | 0                  | 0     | 0           | 0                         | 0       |
| Four-Year Public Sub-total                                 | 1,024         | 27          | 1,051 | 65     | ×                  | 73    | 69          | 39                        | 253     |
|  |               |             |       |        |                    |       |             |                           |         |

Table Vb. State Financial Aid Recipients FY 2005: Community Colleges and 4-Year Public Institutions

| Colleges and 4-Year Public Institutions           |  |
|---|--|
| Community   |  |
| Table Vb. State Financial Aid Recipients FY 2005: |  |

|  |              |       | Care | Career Occupational | nal |                       |              |       | Total    |
|--|--------------|-------|------|---------------------|-----|-----------------------|--------------|-------|----------|
|  | Phys & Ocenn | Child | HOPE | HOPE                | PF  | HOPF CC Developmental | elonmental   |       | All      |
| Institutions   | Therapy      | Care  | ſech | ler                 | _   | Transfer D            | Disabilities | Total | Programs |
| Allegany College of Marvland                               | 1            | -     | 0    | 0                   | Ц   | 0                     | ŝ            | 14    | 358      |
| Anne Arundel Community College                             | 0            | 6     | 0    | 7                   | 0   | 0                     | 6            | 4     | 785      |
| Baltimore City Community College                           | 0            | 5     | 0    | 0                   | 0   | 0                     | 30           | 38    | 1,684    |
| Carroll Community College                                  | 0            | 0     | 0    | ŝ                   | 0   | 0                     | 2            | 19    | 220      |
| Cecil Community College                                    | 0            | 0     | 0    | 1                   | 0   | 0                     | 1            | 8     | 151      |
| Chesapeake College   | 0            | 3     | 0    | 4                   | 0   | 0                     | 2            | 27    | 364      |
| College of Southern Maryland                               | 0            | 33    | 0    | ŝ                   | 0   | 0                     | 9            | 32    | 605      |
| Community College of Baltimore County                      | 4            | 4     | 0    | 2                   | 2   | 0                     | 41           | 193   | 2,369    |
| Frederick Community College                                | 0            | 0     | 0    | 0                   | 0   | 0                     | 2            | 22    | 295      |
| Garrett College  | 0            | 0     | 0    | 1                   | 0   | 0                     | 0            | -     | 98       |
| Hagerstown Community College                               | 0            | 1     | 0    | 0                   | 0   | 0                     | 0            | 9     | 266      |
| Harford Community College                                  | 0            | 2     | 0    | 2                   | 0   | 0                     | 4            | 32    | 405      |
| Howard Community College                                   | 0            | 1     | 0    | 0                   | 0   | 0                     | 2            | 20    | 507      |
| Montgomery College   | 0            | 7     | 0    | 1                   | 0   | 0                     | 11           | 48    | 2,360    |
| Prince George's Community College                          | 0            | 4     | 2    | 1                   | 0   | 0                     | 18           | 54    | 1,304    |
| Wor-Wic Community College                                  | 0            | 4     | 2    | 1                   | 0   | 0                     | 0            | 65    | 608      |
|  |              |       |      |                     |     |                       |              |       |          |
| Community Colleges Sub-total                               | S            | 37    | 4    | 23                  | e   | 0                     | 133          | 623   | 12,379   |
| Bowie State University                                     | 0            | 9     | 2    | 26                  | 9   | 0                     | 34           | 88    | 1,718    |
| Coppin State University                                    | 0            | 9     | 0    | 6                   | 9   | 0                     | 41           | LL    | 1,402    |
| Frostburg State University                                 | 0            | 7     | 17   | 162                 | 37  | 0                     | 7            | 226   | 1,741    |
| Salisbury University                                       | 0            | 0     | 34   | 183                 | 52  | 0                     | 11           | 342   | 1,967    |
| Towson University  | 6            | 5     | 49   | 426                 | 107 | 1                     | 37           | 667   | 4,198    |
| University of Baltimore                                    | 0            | 0     | 0    | 0                   | 4   | 0                     | 11           | 15    | 517      |
| University of Maryland, Baltimore                          | 5            | 0     | 0    | 0                   | 5   | 0                     | 78           | 227   | 1,108    |
| University of Maryland Baltimore County                    | 0            | 0     | 90   | 46                  | 29  | 0                     | 20           | 225   | 3,036    |
| University of Maryland, College Park                       | 0            | 1     | 203  | 202                 | 109 | 0                     | 9            | 543   | 6,979    |
| University of Maryland Eastern Shore                       | 2            | ŝ     | 4    | S                   | 4   | 0                     | 6            | 28    | 1,210    |
| University of Maryland University College                  | 0            | 0     | 0    | 1                   | 1   | 0                     | 5            | 41    | 806      |
| University of Maryland University College (Asian Division) | 0            | 0     | 0    | 0                   | 0   | 0                     | 0            | 0     | 1        |
| Morgan State University                                    | 0            | 1     | 10   | 8                   | ε   | 0                     | 21           | 43    | 2,101    |
| St. Mary's College of Maryland                             | 0            | 0     | 20   | 51                  | 13  | 0                     | 0            | 84    | 666      |
| Four-Year Public Sub-total                                 | 16           | 29    | 429  | 1,119               | 376 | 1                     | 275          | 2,606 | 27,450   |
|  |              |       |      |                     |     |                       |              |       |          |

#### Appendix I

#### **Overview of State Financial Assistance Programs**

#### Need-based Aid Programs

#### Educational Excellence Awards

The Educational Excellence Awards program is the State's largest need-based program. It has two components: the Educational Assistance Grant and the Guaranteed Access Grant.

The <u>Educational Assistance Grant</u> is targeted to low- to moderate-income families and is based on financial need. Financial need is based on the cost of the college the student attends (includes: tuition and fees, room and board, equipment, transportation, personal expenses), the Expected Family Contribution (based on income, family size, number of children attending college), other grant or scholarship awards, and the Federal Pell Grant (if any). Financial need is calculated as follows:

Cost of Attendance

- Expected Family Contribution
- Applicable Other Grants and Scholarships (if any)
- <u>Federal Pell Grant (if any)</u>
- = Financial Need

The amount of the Educational Assistance Grant (EAG) is calculated by awarding a percentage of total financial need. New for the 2005-2006 academic year is that the type of institution determines the percentage of need. The percent of need for 2-year and 4-year independent institutions and 4-year public institutions is 35%. The percent of need used in the calculation for community colleges is 45%. The minimum EAG award is \$400 and the maximum award is \$2,700. The statutory maximum for this grant is \$3,000, however, funding has not been provided to increase awards to this level. A portion of the Educational Assistance Grant is now campus-based. These funds are given to a higher education institution for distribution to assist needy students who due to extenuating circumstances may have missed application deadlines. These students could be first-generation college students, students from low-income families, or students lacking support structures.

The <u>Guaranteed Access Grant</u> is for very low-income high school students and requires a 2.5 high school grade point average. The Guaranteed Access Grant covers 100% of the student need up to a maximum of \$13,800 for academic year 2005-2006.

A College Readiness Outreach program was established in statute in 2002 to allow ninth or tenth grade students to pre-qualify on the basis of financial need for a Guaranteed Access Grant. However, funding has not been provided to implement the program.

#### Part-Time Grant

The Part-Time Grant provides up to \$1,000 for part-time, needy, degree-seeking, undergraduate students and students who are simultaneously enrolled in a secondary school and an institution of higher education. Funds are allocated to institutions of higher education for distribution based upon the number of undergraduate part-time students with financial need enrolled in degree-granting programs.

#### Graduate and Professional Scholarship

The Graduate and Professional Scholarship provides up to \$5,000 to full-time and part-time graduate and professional students in nursing, pharmacy, dentistry, law, medicine, veterinary science, and social work. This program became decentralized beginning in academic year 2002-2003. Funds are allocated to eligible institutions that then select recipients.

#### **Legislative Programs**

#### Senatorial Scholarships

Each member of the State Senate may award \$34,500 in scholarships each year. Combined with continuing awards, annual funding per legislative district totals \$138,000. Individual awards range from \$400 to \$2,000 per year at approved Maryland postsecondary institutions. Students must demonstrate financial need. Awards can be used out-of-state under certain circumstances.

#### **Delegate Scholarships**

Each member of the House of Delegates may award scholarships to students attending approved Maryland postsecondary institutions. The minimum award is \$200. The maximum award may not exceed the cost of tuition and fees at the highest University System of Maryland campus excluding UMUC and UMB (\$8,550 for academic year 2005-2006). Awards can be used out-of-state under certain circumstances.

#### Merit-based Programs

#### Distinguished Scholar Program

The Distinguished Scholar Program is designed to keep exceptionally talented students in Maryland. It provides 350 students an award of \$3,000 each year for up to four years. National Merit Scholarship and National Achievement Scholarship finalists are offered the scholarship if they attend a Maryland college. Maryland high schools can nominate five juniors to audition in visual arts, instrumental music, vocal music, dance and drama. Individuals with a cumulative unweighted grade point average of at least a 3.7 may also apply. Awards are based on a ranking of applicants that combines grades and standardized test (SAT1, PSAT, or ACT) results.

#### Distinguished Scholar Teacher Award

This program provides an additional award of \$3,000 per year to encourage recipients of the Distinguished Scholar award to teach in a Maryland public school. Recipients are required to teach one year for each year the scholarship is received.

#### Distinguished Scholar Community College Transfer Program

During the 2005 General Assembly, legislation passed that requires the Office of Student Financial Assistance to implement a Distinguished Scholar Community College Transfer Program. The purpose of this program is to identify Maryland students who are attending Maryland community colleges and provide them with an incentive to continue their education at a Maryland 4-year college or university. The program provides \$3,000 per year and awards are based on students having at least a 3.0 cumulative grade point average.

#### **Career and Occupational Programs**

#### Hope Scholarship Program

In 2004, the Governor and the General Assembly approved a proposal to shift more funding to needbased aid. As a result, the Hope Scholarship Program ceased awarding new applicants. Currently, awards are being renewed in the Hope Scholarship Program. There is only one more year of renewals in the Maryland Teacher Scholarship component and then the program will be completely phased out. The Hope Scholarship Program as originally established was comprised of four programs: <u>Maryland Science and Technology Scholarship</u>, <u>Maryland Teacher Scholarship</u>, <u>Maryland HOPE Scholarship</u>, and HOPE for Nontraditional Students - Community College Transfer Scholarship.

#### Sharon Christa McAuliffe Memorial Teacher Education Award

The Sharon Christa McAuliffe Memorial Teacher Education Award provides assistance to students pursuing a career in public school teaching in an area of critical shortage. Students must have a 3.0 grade point average and have completed at least 60 credit hours. The maximum award may not exceed the amount of tuition, mandatory fees, and room and board for a student at the University System of Maryland campus with the highest cost of attendance, excluding UMUC and UMB (\$17,000 for academic year 2005-2006). Recipients are required to work in Maryland one year for each year of assistance received.

#### Child Care Provider

The Child Care Provider Program provides scholarships to students pursuing a career in child care services. Awards are provided for tuition up to \$2,000 per year and recipients are required to provide childcare services in Maryland one year for each year a grant is received.

#### Developmental Disabilities, Mental Health, Child Welfare, and Juvenile Justice Workforce Tuition Assistance Program

This program provides funds to students pursuing an undergraduate or graduate degree in a human service field. Students will be required to work at an eligible employment site in a human services occupation for a specified number of hours dependent on the total amount of funds received. Award amounts may be up to \$3,000 annually.

#### Nursing Scholarship

The Nursing Scholarship provides funds to students pursuing a career in nursing. Awards are provided for tuition and mandatory fees up to \$3,000 annually and recipients are required to serve in a nursing shortage area in Maryland one year for each year a grant is received. A living expenses grant of up to \$3,000 annually is available based on need. Nursing students enrolled in a program that includes mandatory summer academic sessions may be awarded the amount of tuition and fees not to exceed \$4,500 per calendar year.

#### Physical and Occupational Therapists and Assistants Scholarship Program

The Physical and Occupational Therapy Program provides scholarships to students pursuing licensure as a physical therapist, occupational therapist, physical therapy assistant, or occupational therapy assistant. Awards are provided for tuition and fees of up to \$2,000 annually and recipients are required to work in certain physical or occupational therapy fields for one year for each year a grant is received.

#### Firefighters, Ambulance and Rescue Squad Member Tuition Reimbursement Program

The Firefighters, Ambulance and Rescue Squad Member Tuition Reimbursement Program provides tuition reimbursement for firefighters, ambulance and rescue squad members who serve a Maryland community while taking college courses and continue to serve for another year after completing the courses. The courses must be in fire service technology or emergency medical technology. Awards may be up to \$6,500 for academic year 2005-2006.

#### Janet L. Hoffman Loan Assistance Repayment Program (LARP)

The Janet L. Hoffman Loan Assistance Repayment Program (LARP) provides awards to individuals working in specified fields to assist in the repayment of educational loan debt. The LARP General program provides up to \$7,500 annually for lawyers, nurses, nurse faculty, physical and occupational therapists, social workers, speech pathologists, and teachers in Title I Schools or those designated for improvement who work for Maryland State, local government or nonprofit agencies.

## Loan Assistance Repayment Program for Primary Care Physicians and Dentists (LARP-PCS and MDC-LARP)

The Loan Assistance Repayment Program Primary Care Services (LARP-PCS) provides between \$25,000 and \$30,000 annually for primary care physicians and primary care medical residents who serve as full-time primary care physicians in underserved areas in Maryland for two to four years. The Maryland Dent-Care Loan Assistance Repayment Program (MDC-LARP) provides \$23,000 annually to dentists who maintain at least 30% of their patient population as Maryland Medical Assistance Program recipients.

#### William Donald Schaefer Scholarship Program

The William Donald Schaefer Scholarship Program provides opportunities for young people to attend institutions of higher education so that they may prepare for and pursue careers in public service. Students who perform well academically and agree to use their training in public service qualify for scholarship assistance. The award amount is equal to the cost of tuition and fees but does not exceed \$8,550 for the 2005-2006 academic year.

#### Teach for the Health of It

Teach for the Health of It is a scholarship program with two components. The first component is designed to place Master's prepared Registered Nurses into nursing faculty positions as soon as possible, and the second component is to offset the Registered Nurse vacancies caused by the healthcare employer's release of nurses to become faculty members. Scholarships of up to \$10,000 are available for Master's prepared Registered Nurses to obtain any additional credentials necessary to become nursing program faculty members, as well as students that are enrolled in nursing education programs.

#### **Optometry Tuition Reduction Program**

This program provides tuition assistance to Maryland residents attending the Pennsylvania College of Optometry, through an interstate compact between the State of Maryland and the College. Five students in each class may receive up to \$8,275 each year. Students may renew awards up to three years and are required to work in Maryland one year for each year of assistance received.

#### **<u>Unique Population Programs</u>**

#### Jack F. Tolbert Memorial Student Grant Program (Tolbert Grant)

The Tolbert Grant Program provides awards of up to \$300 to students attending a private career school. Statutory award maximum is \$400. Awards are made based on need and students must be enrolled in at least 18 clock hours per week.

#### Edward T. Conroy Memorial Scholarship Program

The Edward T. Conroy Memorial Scholarship Program provides up to the full cost of tuition and fees based on the University System of Maryland campus with the highest cost of attendance excluding UMUC and UMB (\$8,550 for 2005-2006). To be eligible a student must be:

- a son or daughter of a member of the US Armed Forces who died or was 100% disabled as a direct result of military service;
- a veteran who suffers, as a direct result of military service, a disability of 25% or greater and has exhausted or is no longer eligible for federal veterans' educational benefits;
- a POW/MIA of the Vietnam Conflict or his/her son or daughter;
- a son, daughter, or surviving spouse (who has not remarried) of a State or local public safety officer or volunteer who died in the line of duty;
- a State or local public safety officer or volunteer who was 100% disabled in the line of duty; or
- a son, daughter, or surviving spouse of a victim of the September 11 terrorist attack.

#### Tuition Waiver for Foster Care Recipients

The Tuition Waiver for Foster Care Recipients provides tuition waivers for those students residing in a foster care home at the time of their high school graduation or upon completion of their GED or those residing in a foster care home on their 14<sup>th</sup> birthday who were adopted out of foster care after their 14<sup>th</sup> birthday. The Department of Human Resources confirms student eligibility for the waiver. All other forms of grant or scholarship financial assistance must be applied before the waiver (Pell, State financial aid programs, etc). Students must attend a public institution to be eligible.

#### GEAR UP Scholarship

The GEAR UP Scholarship Program is to provide funding to full- or part-time students who have participated in an early intervention program funded under the Maryland "Gaining Early Awareness and Readiness for Undergraduate Programs" (GEAR UP) state grant between the 1999 - 2000 academic year and the 2005-2006 academic year. The purpose of the GEAR UP Program is to prepare and motivate low-income middle-to-high school students to participate and succeed in postsecondary education and to assist them in paying the expenses associated with college. The overall goal is to increase the percentage of students, especially African-American students, enrolling in accredited two- or four-year colleges or universities following high school graduation. Students must apply each year for the scholarship.