

MICUA

Maryland Independent College and University Association

Budget Presentation
to the
Maryland Higher
Education Commission

Thursday, September 29, 2022

Sara Fidler
President of MICUA
sfidler@micua.org





Capitol Technology University

Goucher College

Hood College

Johns Hopkins University

Loyola University Maryland

Maryland Institute College of Art

McDaniel College

Mount St. Mary's University

Notre Dame of Maryland University

St. John's College

Stevenson University

Washington Adventist University

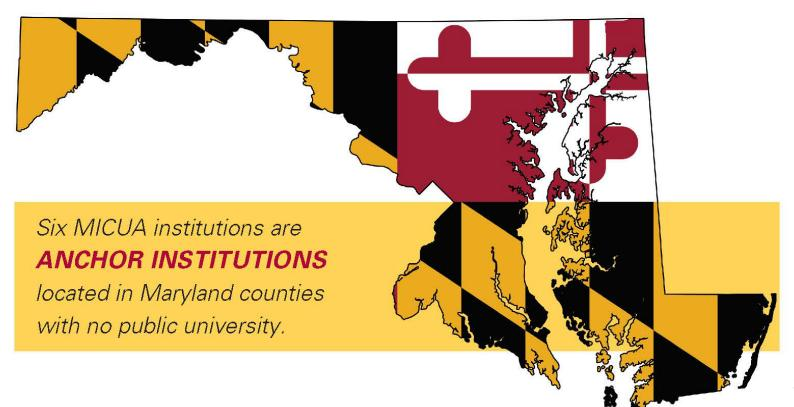
Washington College





Geographic Regions Covered

Public universities are NOT located in every geographic region of the State. MICUA member institutions deliver educational services at **180 geographic locations** in Maryland.





MICUA Student Demographics

MICUA members serve nearly 58,000 students annually



MICUA Institutions:

- 1 in 3 (37%) students is an underrepresented minority student
- Almost half (48%) are students of color
- 1 in 4 (25%) students is a low-income student
- 1 in 6 (16%) new undergraduate students is a transfer student
- Since 2017, MICUA institutions served over 3,000 adult learners



MICUA Net Tuition

Net Price at Private Non-Profit Institutions

US Median = \$22,653

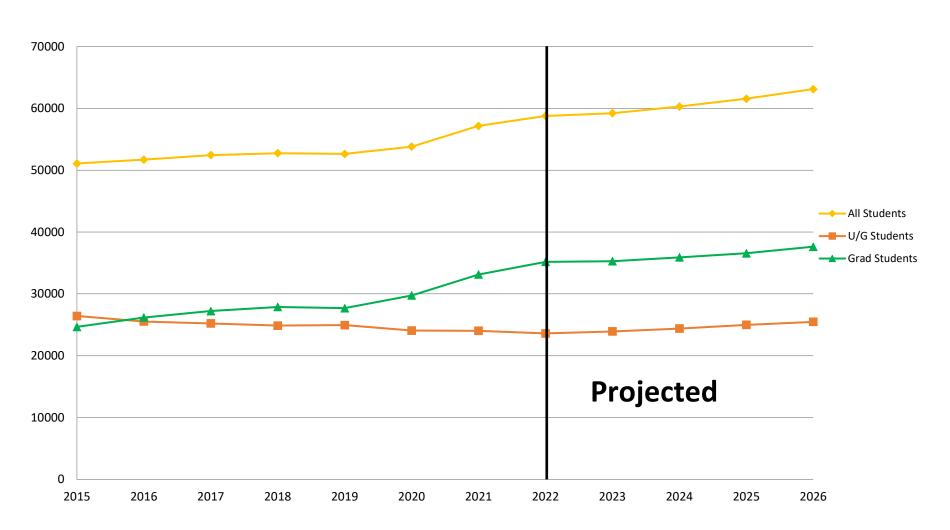
US Average = \$22,223

MICUA Average = \$24,191



Trends in Opening Fall Headcount Enrollment at MICUA State-Aided Institutions

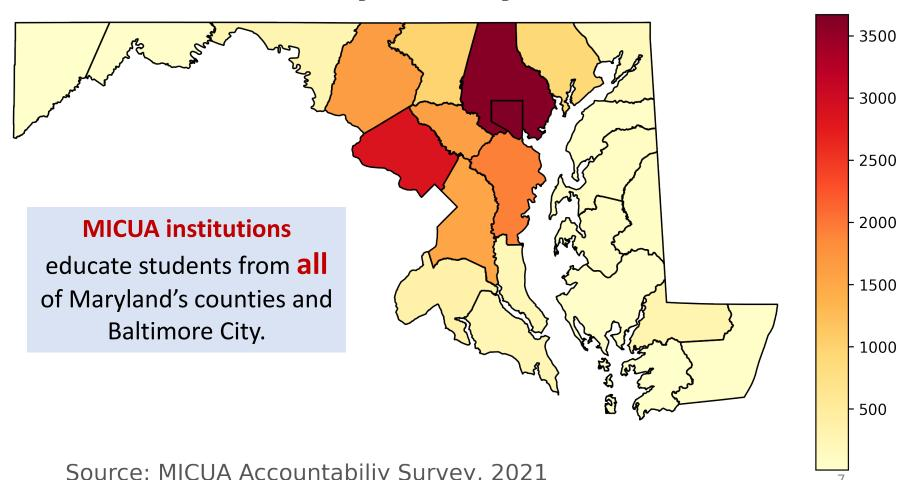
Actual and Projected





MICUA Institutions Provide Educational Opportunities to Students Across the State

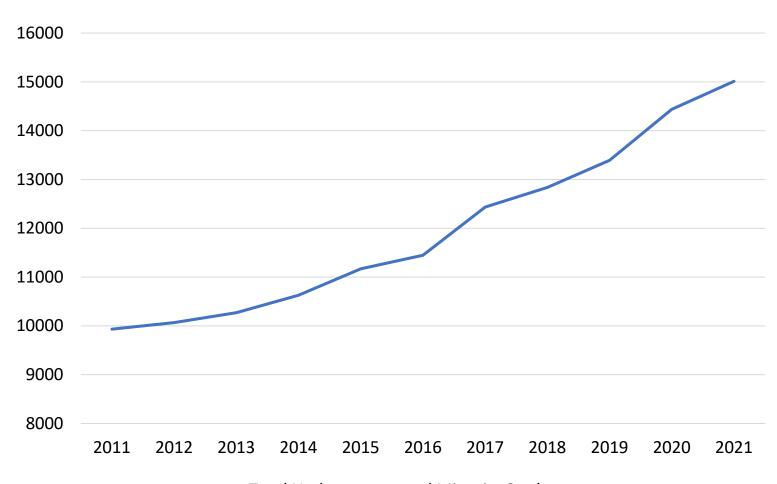
MICUA Students by County of Residence



Source: MICUA Accountability Survey, 2021



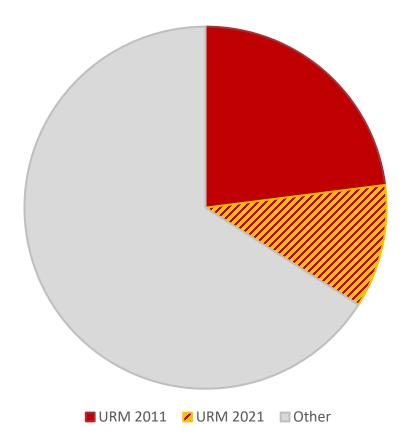
Underrepresented Minority Students Enrolled at MICUA Institutions (Fall Headcount)





Impressive Growth in Diversity

Underrepresented Minority Students increased from 23% to 34% of the total student population from 2011 to 2021



Source: NECS-IPEDS



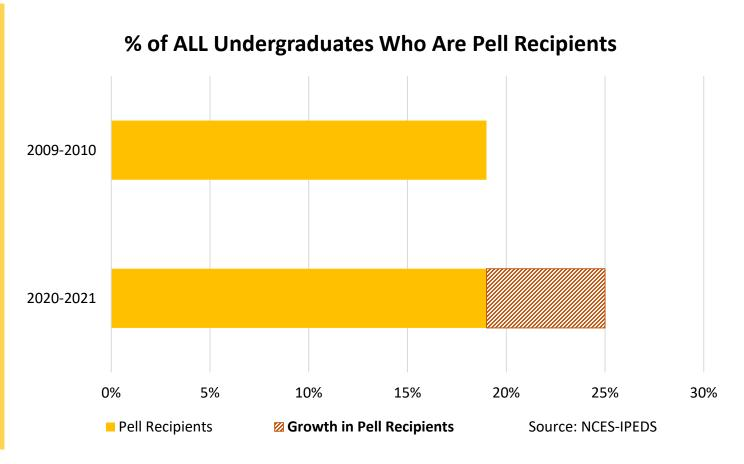
Serving Minority Students

- 5 MICUA member institutions have majority minority undergraduate student bodies
- 10 MICUA member institutions enjoy undergraduate minority representation of 30% or more



Increasing Access for Lower Income Students

24%
Growth in
Enrollment
of Students
Who Are
Pell Grant
Recipients





MORE Academic Programs Offered

Maryland's Independent Colleges and Universities offer over **1,700 approved academic programs**




Examples of Recently Launched Academic Programs

Sustainability Cybersecurity Leadership Astronautical Engineering Healthcare Data Analytics Space Operations Trauma Crisis Grief and Loss Women's and Reproductive Health **Digital Media Strategy Design Clinical Anaplastology Regenerative and Stem Cell Technologies Food Studies Physician Assistant Adult Gerontology Primary Care Nurse Practitioner Healthcare Management Neuroscience**



Degrees Awarded by MICUA State-Aided Institutions

| Field | Cumulative over 2017-2021 |
|---------------|---------------------------|
| | |
| All | 77,295 |
| Nursing | 4,193 |
| Engineering | 6,128 |
| Cybersecurity | 675 |
| STEM | 19,653 |





Teacher Preparation Programs

Ten MICUA institutions have Teacher Preparation Programs.

Over the past 11 years, award-winning teachers trained at MICUA institutions include:

- 85 County Teachers of the Year
- 8 Maryland State Teachers of the Year
- 4 National Teachers of the Year Finalists
- 2 National Teachers of the Year

Several MICUA institutions participate in the Teaching Fellows for Maryland Scholarship Program.

MICUA schools awarded over **12,000** Education degrees and certificates from 2017-2021.



The State's 55% Completion Goal

Some MICUA programs that support the State's 55% completion goal include:

- "Finish in Four" programs that often include a Design Your Own major to assist students complete their degree in four years;
- **Student Planning platforms** that allows students to plan out multiple semesters in advance so they can progress toward graduation;
- Co-requisite courses that enroll students in a credit-bearing foundational course along with a supplemental course that provides additional support and guided practice to facilitate student success;

The State's 55% Completion Goal, Continued

- Learning Centers certified by the College Reading and Learning Association (CRLA);
- US DoE Title III Strengthening Institutions Program Grant recipients focus on student retention and completion;
- Trailblazers program providing retention and academic success initiatives; and
- *Targeted financial aid* for underrepresented students with other support services including success coaches.

Innovative Practices at MICUA Institutions

- Partnerships with Community Colleges to promote transfer pathways
- Partnerships with Historically Black Colleges and Universities (HBCUs)
- Guaranteed Access Partnership Program (GAPP)
- E-Nnovation Award grant recipients
- Summer bridge programs for entering first-year students
- Pre-college residential programs
- Training partnerships with local businesses
- Partnerships with community outreach centers, non-profit organizations, and local public schools
- Operation of food pantries



Teagle Grant Fosters Transfer Pathways

MICUA received a \$50,000 planning grant from the Teagle/Arthur Vining Davis (AVD) Foundations to explore seamless transfer pathways from community college to the liberal arts.

10 MICUA institutions and all 16 Maryland community colleges worked collaboratively to explore:

- Simplicity of the transfer process
- Success of transfer-specific student support services
- Scholarly Pathways for strategies designed to increase transfer-student participation in high-impact learning opportunities
- **Security** to recommend systems that reduce the challenges and address obstacles that transfer students encounter

MICUA plans to submit a proposal for an implementation grant for funding to execute the initiatives identified in the planning grant.





Retention & Graduation Rates

83% — Retention rate for undergraduate students

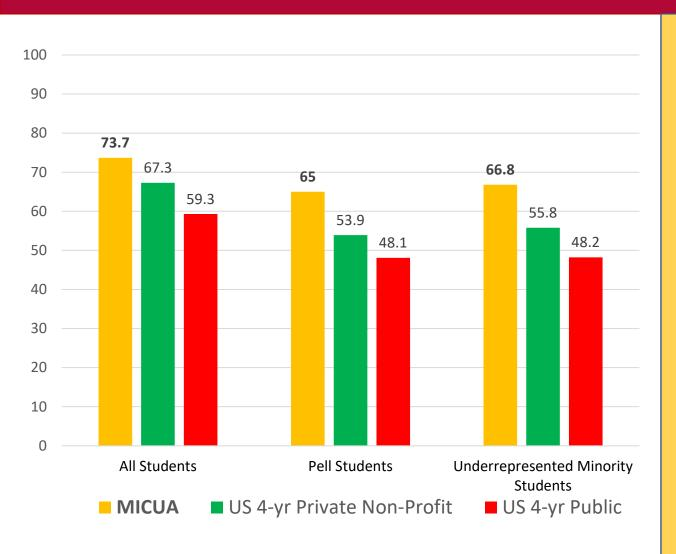
74% — FT/FT freshmen enrolled at a MICUA institution graduate from that same MICUA institution within six years

81% — FT/FT freshmen first enrolled at a Maryland private & independent institution graduate from that same institution or a transfer institution within six years





6-Year Graduation Rate of Pell Grant Recipients and Underrepresented Minorities at MICUA Institutions Surpasses the Overall National Average




74% of FT/FT freshmen who start at a MICUA institution graduate from a **MICUA** institution within 6 years

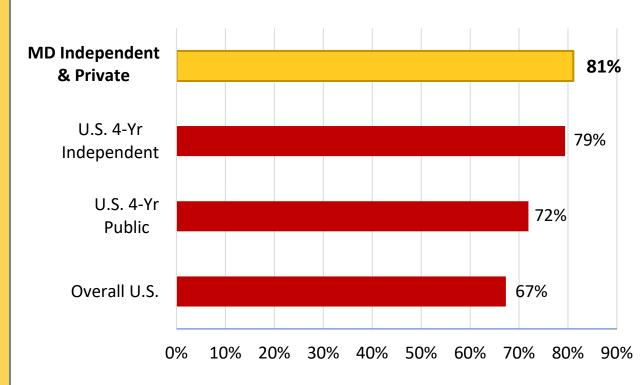
Source: NCES-IPEDS



MICUA has the HIGHEST graduation rates nationally

81% of FT/FT freshmen graduate from a **Maryland** independent or private institution or a transfer institution within 6 years





Source: National Student Clearing House "Yearly Success and

Progress Rates" 2022



MICUA Graduate Earnings

Maryland Top Five Payscale 2021-2022 Rankings of All-Alumni

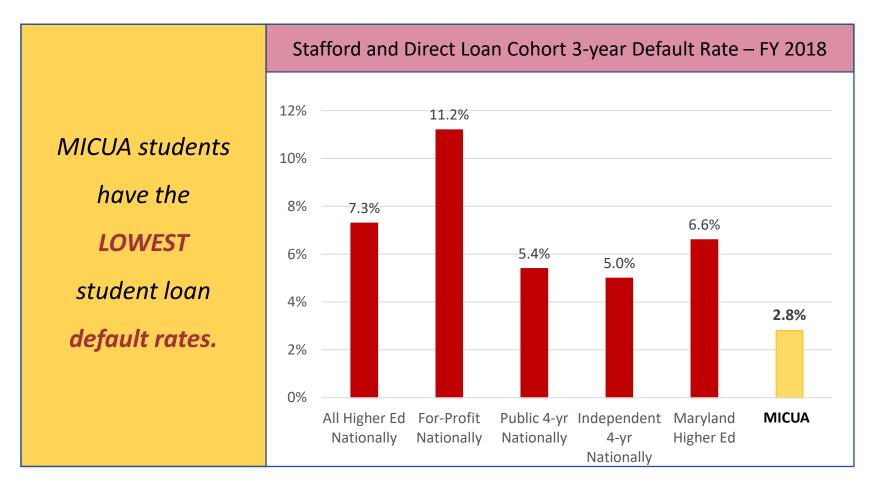
Mid-Career Earnings of Graduates

- #1 United States Naval Academy
- #2 Loyola University Maryland
- #3 Johns Hopkins University
- #4 Capitol Technology University
- #5 University of Maryland College Park



Default Rates on Student Loans

Graduating sooner means less debt and earlier access to earnings.



MICUA Requests for FY 2024



Sellinger Program

Capital Grants

Student Financial Aid

Sellinger Estimate for FY 2024

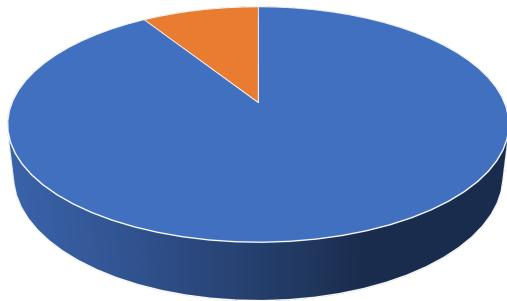


| | FY 2024 Projection |
|-----------------------------------|-----------------------|
| Eligible Institutions | Estimated State Aid |
| Capitol Technology University | \$1,195,048 |
| Goucher College | \$3,574,115 |
| Hood College | \$3,733,506 |
| Johns Hopkins University | \$64,620,760 |
| Loyola University Maryland | \$11,656,837 |
| Maryland Institute College of Art | \$5,010,110 |
| McDaniel College | \$6,338,794 |
| Mount St Mary's University | \$5,468,910 |
| Notre Dame of Maryland University | \$3,328,362 |
| St John's College | \$1,628,350 |
| Stevenson University | \$7,774,454 |
| Washington Adventist University | \$1,421,167 |
| Washington College | \$2,848,044 |
| | |
| TOTAL | \$118,598,459 |
| GRANT PER FTE | \$2,583 |

FY 2022 Sellinger Utilization of Funds



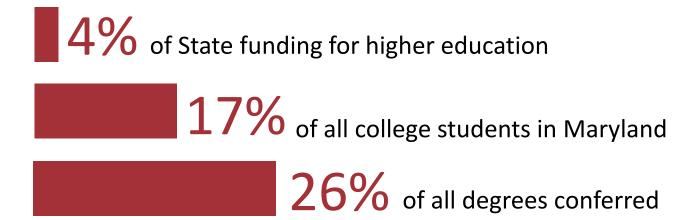
10% Other Access, Success, and Innovation Programs



90% Financial Aid



MICUA Return on Investment



MORE for Maryland LESS cost for taxpayers

By Maryland four-year institutions

MICUA Capital Grants

MICUA coordinates the capital budget requests:

- Maintains stringent eligibility criteria to constrain requests
- Limits how often an institution may request funds
- Caps the amount an institution may request in any year
- Requires approval by institution's governing board
- Reviews all projects for readiness
- Prioritizes projects based on State and institutional needs

MICUA Capital Request for Fiscal 2024

\$13.5 Million MICUA Capital Budget Request

<u>Capitol Technology University</u>: \$1.5 million request to renovate laboratory spaces for STEM courses. The project has a total cost of \$4.1 million.

<u>Johns Hopkins University</u>: \$5 million request for a renovation to consolidate all School of Education programs to one location. The total cost of these renovations, which encompass almost 80,000 gross square feet, is \$21 million.

<u>Loyola University Maryland</u>: \$5 million request for a renovation of the Donnelly Science Center. The total cost of these renovations, which encompass over 25,000 net assignable square feet, is \$36 million.

Washington College: \$2.0 million request for renovation projects in four academic buildings to promote student learning, accessibility, and sustainability. The total cost of the project is \$4.7 million.

The \$13.5 million State investment in these projects will leverage over \$50 million in private resources and support over 470 construction jobs.

GAPP Bridges the Gap in College Access and Affordability

| Since 2017 |
|-------------------|
| GAPP has |
| MATCHED \$55 |
| MILLION |
| for Maryland |
| students |

| School Year | Guaranteed Access Grants Awarded | GAPP Funding (Millions) |
|-------------|-------------------------------------|----------------------------|
| 2021-2022 | 588 | \$10.7 |
| 2020-2021 | 639 | \$12.0 |
| 2019-2020 | 604 | \$11.3 |
| 2018-2019 | 526 | \$10.6 |
| 2017-2018 | 613 | \$11.2 |
| Total | 2,970 | \$55.8 |

Source: MHEC



Student Financial Aid

MICUA Financial Aid for Maryland Students (2021-2022):

- \$80.3 million (90%) of Sellinger Program funding
 - \$257 million in institutional based aid

NASSGAP – State Grant Aid per FTE Undergraduate Student (2019-2020):

- Maryland (5% of total support) = \$537 (32nd)
- National Average (14% of total support) = \$980
- Best State Georgia (24% of total support) = \$2,477

THANK YOU!



MICUA

Maryland Independent College and University Association